

## **Contents**

General information	3–4	Exit locks for wooden/steel doors		Installation accessories
		ABLOY® LE180	27	ABLOY® 2050 installation box41
Locks for interior doors		ABLOY® LE184	27	ABLOY® 2051 installation box41
ABLOY® 2011	5	ABLOY® LE185	28	Transfer device ABLOY® 518 41
ABLOY® 2014		ABLOY® LE181		Rounding pieces42
ABLOY® 2016		ABLOY® LE183		Escutcheons42
ABLOY® 2018		ABLOY® LE186		Cover plates42
ABLOY® 2020		ABEOT LETOO	20	Cover front plates
ABLOY® 2025		Double cylinder lock cases for		Keys
ABLOY® 2040		wooden/steel doors		Striker plates
ABLOY® 4238		ABLOY® LC120	20	Striker plates44
				Himner 40
ABLOY® 4249		ABLOY® LC121		Hinges
ABLOY® 4260		ABLOY® LC121T		Drill-in hinges for windows
ABLOY® LC290		ABLOY® LC122		Hinges for interior doors48
ABLOY® LC291		ABLOY® LC123		Hinges for exterior doors50
ABLOY® 4290		ABLOY® LC125		Hinges for glass doors51
ABLOY® 4291		ABLOY® LC127	32	Concealed hinges51
ABLOY® 4570	9			
ABLOY® 9456	10	Security and additonal locks for		Hardware52
ABLOY® 4202	10	wooden /steel doors		Letter plates52
ABLOY® 4203	10	ABLOY® 428	32	Quick bolt53
ABLOY® 4207		ABLOY® SL905		Flush bolt54
ABLOY® 4208		ABLOY® SL905MP		
ABLOY® 4292		ABLOY® SL928		Mortises55
ABLOY® 4293		ABLOY® SL928MP		Locks for interior doors55
ABLOY® 4297		ABLOY® 4181		Lock cases for wooden/steel doors58
ABLOY® 4298		ABLOY® LC211		OneFit mortise59
ADLU1 4290	12			
1 - 1 1 1 1 - 1 -		ABLOY® 4232		Double cylinder lock cases for wooden/
Lock cases for wooden/steel do		ABLOY® 4232MP	35	steel doors62
ABLOY® LC102				Security and additional locks for wooden/
ABLOY® LC190		Security locks for narrow profile do		steel doors
ABLOY® LC193		ABLOY® LC306		Security locks for narrow profile doors. 63
ABLOY® LC194		ABLOY® LC306H		Lock cases for narrow profile doors 64
ABLOY® LC195		ABLOY® LC307		Double cylinder lock cases for narrow
ABLOY® LC197		ABLOY® LC307H	36	profile doors64
ABLOY® LC960	16			Installation accessories65
ABLOY® LC100	16	Lock cases for narrow profile doors	;	Striker plates65
ABLOY® 4190	17	ABLOY® LC300	36	Multipoint locking applications67
ABLOY® 4190T	17	ABLOY® LC301	37	3 11
ABLOY® LC204		ABLOY® LC301F	37	
ABLOY® 4194		ABLOY® LC302		
ABLOY® 4195		ABLOY® LC303		
ABLOY® 4195T		ABLOY® LC305		
ABLOY® 4197		ADEO1		
ABLOY® 4960		Double cylinder lock cases for		
ABLOY® E4190				
ABLOY® E4194		narrow profile doors ABLOY® LC130	20	
ABLOY® E4195		ABLOY® LC131		
ABLOY® LC200		ABLOY® LC132	39	
ABLOY® LC202				
ABLOY® LC203		Exit locks for narrow profile doors	_	
ABLOY® LC205		ABLOY® LE310		
ABLOY® LC206		ABLOY® LE314		
ABLOY® LC208		ABLOY® LE315	40	
ABLOY® LC209	24			
ABLOY® LC209A	24			
ABLOY® LC210	24			
ABLOY® 451S	25			
ABLOY® 451SMP				

#### **Product information**

#### Locks with automatic deadlocking

Many ABLOY® lock cases are equipped with an automatic deadlocking action, which fascilitates the use of the lock. The automatical deadlocking action is controlled by a snib in the forend. In the deadlocking mode it is not possible to retract the bolt other but using the cylinder or thumbturn and consequently a lock case with an automatic deadlocking must always be fitted with a cylinder or a thumbturn.

Automatic deadlocking lock cases are designed to function perfectly with 2–5 mm door clearance.

#### T-model

The automatic deadlocking is controlled by a turning snib in the forend. The snib can be turned by a square key.
The position of the turning snib:
Turned clockwise = deadlocking.
Turned anticlockwise = day use.

#### ABLOY® LC100 and LC102

ABLOY® LC100 and LC102 lock case is opened by turning first the key or thumbturn and then using the handle. The snib is locked to the deadlocking mode by turning a set screw, located below the snib, about two turns anticlockwise by a hexagonal key, until the screw stops and is opened by turning the screw clockwise.

# Double cylinder lock cases and transfer devices

Double cylinder lock cases and transfer devices can be used to combine two different key systems in the same door. For example doors for electrical control rooms, boiler rooms, garbage sheds or similar service premises are suitable for application, thus making it possible to provide an access for e.g. a service company to enter the room with their own keys.

#### **Applications**

When choosing a lock case for a particular purpose, you should pay attention to the demands for: burglary protection, insurance company requirements, fire resistance, emergency exit safety, operational safety, durability, mortice and fittings standards, corrosion protection.

#### The most common applications and the lock cases used:

Interior doors Interior doors/standard: 2014, 2020, 2040,

Interior doors/renovation: 2020, 2025

Public buildings: 2018, 4203, 4290, 4293, LC208

Narrow profiles: LC300

Toilets/bathrooms/standard: 2014, 2025, 2040

Public buildings: 4207, 4291, 4297, 2025, LC200, LC291

Saunas: 4238

Lockable interior doors/standard: 2011, 2016, 2018, 4230,

4260, 4570, 9456

Public buildings: 4190, LC190, 4202, 4230, 4292, LC200

Narrow profiles: LC302, LC305 Sliding doors/standard: 4249 Public buildings: 4960, LC960

**Exterior doors** Houses/standard: LC100, LC102, LC190, 4190, 4272, LC200, LC209, LC209A,

LC210, 451S

Public buildings: 4190 (T), 4195 (T), 4272, LC190, LC195, LC200, LC209,

LC209A, LC210

Narrow profiles: LC302, LC305 Steel doors: 4272MP, 451SMP

**Additional locking** Wooden doors: SL905, SL928, 4181, 4232, 4298, 4208, LC211

Narrow profiles doors: LC306, LC307

Sliding narrow profiles doors: LC306H, LC307H Steel doors: SL428MP, 4232MP, SL905MP

Fire doors Interior doors/standard: LC209, LC209A, LC210, 2011, 2014, 2025

Interior doors/public building: 4290, 4291, 2025

Houses/public building: 4190, 4190T, 4194, 4197, LC100, LC102, LC190, LC194, LC197 LC200, LC202, LC203, LC204, LC206, LC208, LC209,

LC209A, LC210, 4272

Narrow profiles: LC300, LC301F, LC303, LC305

Steel doors: 4272MP

Emergency exits Wooden doors: One leaf: LC193, LC203, LE180, LE184, LE185

Double door active leaf: LE181, LE183, LE185

Narrow profiles: One leaf: LC301, LC301F, LE310, LE314, LE315

Double door active leaf: LE310, LE314, LE315

#### **Microswitch locks**

In microswitch locks the switch changes the status when the bolt has reached its fully protruded position and/or it's deadlocked. The ABLOY® microswitch lock case is equipped with a microswitch, which has a change-over contact. The switch follows mechanically the moves of the bolt or the deadlocking elements and changes its status according to the position of the actuating elements. The switching function of a particular lock type is clarified in the descriptions of the lock types.

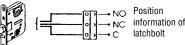
- The microswitch version of each lock case has a product code ending with "X". The product code for the microswitch version of e.g. 4190 is 4190X.
- Drilling, installation and mounting of door furniture is carried out in the same way as of corresponding mechanical lock cases, except that the cable of the microswitch needs to be routed to the door frame.
- Protective voltage must be used with microswitch lock cases.

Maximum current 1 A

Maximum voltage 60 VDC, 42 VAC

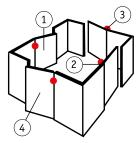
Maximum power 24 W

- A lock with a microswitch can be used as a sensor or switch for e.g. passage control or burglar alarm systems.
- Security locks can be used as switching and by-pass locks for burglar alarm systems.



## **Handing**

Please specify the handing when ordering a lock case. A simple way to determine if the door (and lock) is left or right handed is to look at the door from the hinge side.



Left hand (1 & 3)
The hinges are on the left side.
Right hand (2 & 4)

The hinges are on the right side.

### **Cylinders**

The cylinder to be used with a lock case is specified for each product. We have used the following abbreviations:

CYLINDER AND FITTINGS ABLOY® C, N, T, U Finnish range	KEY TYPES  ABLOY® CLASSIC (C), rotation direction only to clockwice  ABLOY® PROTEC (N), ABLOY® PROTEC2 (T), ABLOY® NOVEL (U)
SCAND Scandinavian range oval/round	ABLOY® PROTEC (N), ABLOY® PROTEC2 (T), ABLOY® NOVEL (U), ASSA, TrioVing o.e.
Euro DIN Europrofile DIN range	ABLOY® PROTEC (N), ABLOY® PROTEC2 (T), ABLOY® NOVEL (U), FAB o.e.

Please contact the importer or your local dealer for more detailed information.

#### **Dimensions & mortises**

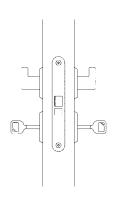
The drawings in this catalogue are available at www.abloy.com

#### **General finishes**

Fe/CR	Chrome plated steel
Fe/ZN	Zinc plated steel
Fe/ZL	Zinc chromated and lacquered steel
Fe/JME	Powder coated steel, brass colour
Fe/JHA	Powder coated steel, grey colour
Fe/JVA	Powder coated steel, white colour
Fe/HCR	Satin chrome plated steel
ZNALCU/JME	Powder coated zamac, brass colour
Fe/YECRLQ	Yellow chromated and lacquered steel
Ms/CR	Chrome plated brass
Ms/HCR	Satin chrome plated brass
Ms/HA	Brushed and lacquered brass
Ms/KI	Polished brass
Ms/KILA	Polished and lacquered brass
Rt	Stainless steel

Special finishes: E.g. special powder colours, chemical nickel, brass plated are made only to order. Propriety to applications must be checked.

In wet places or other corrosive atmospheres, as indoor swimming baths, spas, food and chemical industry etc, a chemical nickel coating is recommended.



Lever lock for interior doors. The lock features 5 levers to give 250 different key combinations.

Lock handing can easily be changed by pulling out the latchbolt and turning it 180° clockwise.

The lock is fitted with lever handles and an escutcheon. The lock can also be eguipped with DIN standard fittings. See page 41.

Striker plate 0043, 0045, 0053, 0055, 0068,0068B

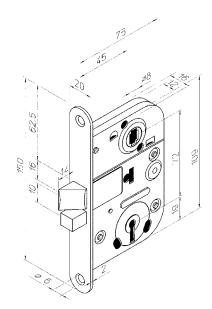
Finish Fe/ZN, Fe/JME

Fire resistance Yes

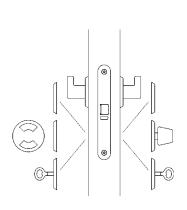
Mortise standard SFS 5210

SS 81 73 82

Please see page 55



## **ABLOY® 2014**



Lock for interior doors. It can be locked with either a key or a toilet thumbturn. Lock handing can easily be changed by pulling out the latchbolt and turning it 180° clockwise. The lock can be used with a lever handle only or with both a lever handle and a key or a toilet thumbturn. The lock can also be eguipped with DIN standard fittings. See page 41.

Striker plate 0043, 0045, 0053, 0055, 0068, 0068B

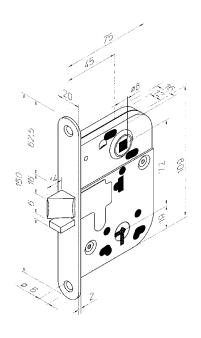
Finish Fe/ZN, Fe/JME

Fire resistance Yes

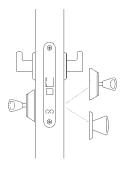
Mortise standard SFS 5210

SS 81 73 82

Please see page 55



#### ABLOY® 2016



Cylinder lock case for interior doors. It can be locked using a key or a thumbturn. In locked position, the deadbolt protrudes 14 mm.

Lock handing can easily be changed by pulling out the latchbolt and turning it 180° clockwise.

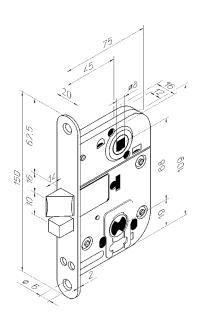
Striker plate 0043, 0045, 0053, 0055, 0068, 0068B

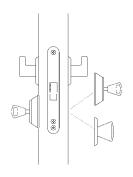
Finish Fe/ZL

Fire resistance Yes

Cylinder SCAND

Mortise SFS 5210 standard SS 81 73 82





Cylinder lock for interior doors. The lock can be opened and locked by turning the key one turn. In locked position, the deadbolt protrudes 14 mm. The latch can be retracted both by handles or by key.

Lock handing can easily be changed by pulling out the latchbolt and turning it 180° clockwise.

Striker plate 0043, 0045, 0053, 0055, 0068, 0068B

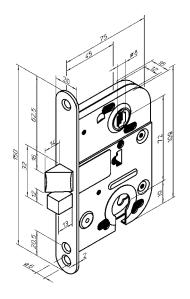
Finish Fe/JME, Fe/ZL

Fire resistance Yes

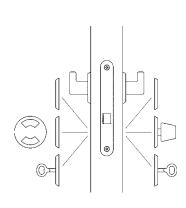
Cylinder Euro DIN

Mortise Special mortise standard,

please see page 55



### ABLOY® 2020



Lock for interior doors. It has one latch bolt which can be deadlocked with either a key or a toilet thumbturn. Lock handing can easily be changed by pulling out the latchbolt and turning it 180° clockwise. The lock can be used with a lever handle only or with both a lever handle and a key or a toilet thumbturn.

The lock fits into the same mortise as e.g. ASSA 404 and 404T. 2020 replaces the following old lock types:

BODA 408-409-418-420-422-423-448-501-502-503 and

ASSA 404 and 404T

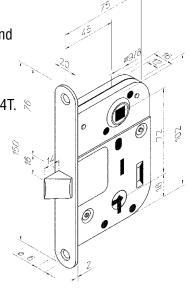
Striker plate 0043, 0045, 0053, 0055, 0068, 0068B

Finish Fe/JME Yes Fire resistance

Mortise standard SFS 5210

SS 81 73 82

Please see page 55



#### ABLOY® 2025



A toilet door lock, which is locked by turning the lever

handle upwards. The finish can easily be changed by using decorative cover front plate. The lock can be used without decorative cover front plate also.

Lock handing can easily be changed by pulling out the latchbolt and turning it 180° clockwise.

0043, 0045, 0053, 0055, Striker plate

0068, 0068B

Standard finish, lock Fe/JME

Decorative front plate 7640 Fe/CR, Fe/HCR, Ms/HA,

Ms/KI, Rt

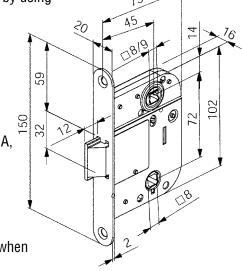
Fire resistance Yes

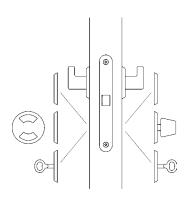
Mortise standard SFS 5210

SS 81 73 82

Please see page 55

The mortise for the forend should be 3 mm deep when using cover front plate 7640.





Lock for interior doors. The lock can be used with a lever handle only or with both a lever handle and a toilet thumbturn.

Lock handing can easily be changed by pulling out the latch bolt and turning it 180° clockwise.

The lock can also be eguipped with DIN standard fittings. See page 41.

Striker plate 0043, 0045, 0053, 0055, 0068, 0068B

Standard finish Fe/JME and Fe/Zn

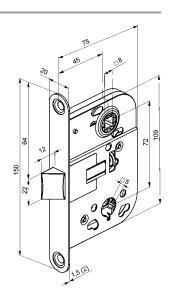
Additional finish Fe/CR, Fe/HCR, Ms/HA, Ms/KILA, Rt

Fire resistance -

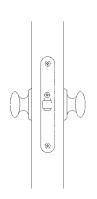
Mortise standard SFS 5210

SS 81 73 82

Please see page 55



## **ABLOY® 4238**



Symmetric roller latch. The roller latch protrusion can be adjusted by means of a screw in the front plate. The door must have a door pull. For reasons of safety, a special striker plate is used in conjunction with the roller latch.

Striker plate 0046, 0078

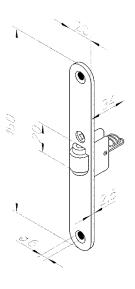
Finish ZNALCU/JME

Fire resistance -

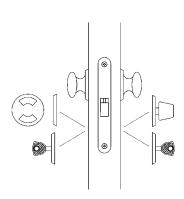
Mortise standard SFS 5210

SS 81 73 82

Please see page 55



#### ABLOY® 4249



Lock case for lightweight sliding and folding doors.

The hookbolt can be locked.

Either by using a key or toilet thumbturn.

Striker plate 4662

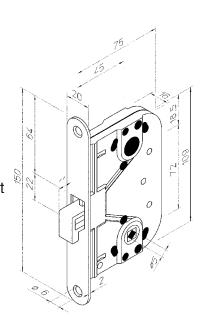
Finish Fe/JME

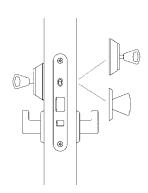
Additional finish Fe/CR, Fe/HCR, Ms/HA, Ms/KILA, Rt

Fire resistance -

Mortise standard SFS 5210

SS 81 73 82





Cylinder mortise lock with an automatically deadlocking latchbolt for interior doors. Deadlocking is controlled by a snib in the front plate.

Snib position:

UP = Deadlocking, latchbolt protrudes 20 mm. The lock can be opened only with a key or a thumbturn.

DOWN = Latchbolt protrudes 14 mm. Lock can also be opened with lever handles.

Striker plate 0043, 0045, 0053, 0055, 0068, 0068B

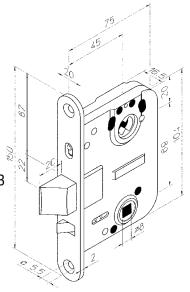
Finish Fe/JME, Fe/ZN Cylinder ABLOY® C, N, T, U

Fire resistance -

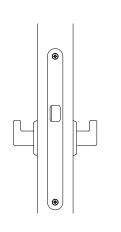
Mortise standard SFS 5210

SS 81 73 82

Please see page 55



## ABLOY® LC290



Mortise lock with a lever handle function only. Recommended for public buildings.

Striker plate: 4690, 4691,

LP711, LP714, LP721, LP731

Finish: Fe/ZL

Fire resistance: Wooden doors El<sub>1</sub>15 – El<sub>1</sub>30 and

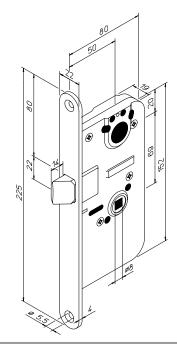
El<sub>2</sub>15 – El<sub>2</sub> 30,

Metal doors El<sub>1</sub>15 - El<sub>1</sub>120 and

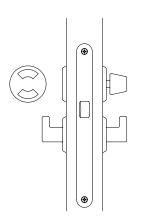
El<sub>2</sub>15 – El<sub>2</sub>120

Mortise: OneFit mortise

Please see page 59



#### ABLOY® LC291



Mortise lock for toilet doors in public buildings. The lock is suitable for use with lever handles and a toilet thumbturn.

Striker plate: 4690, 4691,

LP711, LP714, LP721, LP731

Finish: Fe/ZL

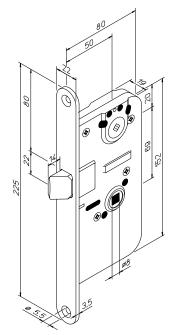
Fire resistance: Wooden doors El<sub>1</sub>15 – El<sub>1</sub>30 and

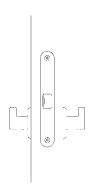
El<sub>2</sub>15 – El<sub>2</sub> 30.

Metal doors El<sub>1</sub>15 - El<sub>1</sub>120 and

 $El_215 - El_2120$ 

Mortise: OneFit mortise





Mortise lock with a lever handle function. Recommended for public buildings.

Striker plate 4690, 4691,

LP711, LP714, LP721, LP731

Finish Fe/ZL

Fire resistance: Wooden doors El<sub>1</sub>15 – El<sub>1</sub>60 and

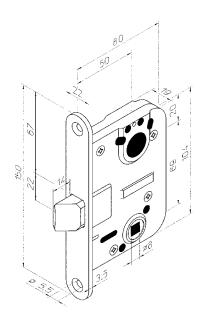
 $El_{2}15 - El_{2}60$ ,

Metal doors El<sub>1</sub>15 - El<sub>1</sub>120 and

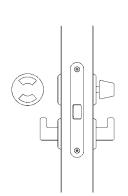
El<sub>2</sub>15 - El<sub>2</sub>120

Mortise standard SFS 5209

Please see page 60



## ABLOY® 4291



Mortise lock for toilet doors in public buildings. The lock is suitable for use with lever handles and a toilet thumbturn.

Striker plate 4690, 4691,

LP711, LP714, LP721, LP731

Finish Fe/ZL

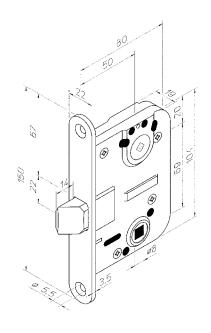
Fire resistance: Wooden doors El<sub>1</sub>15 – El<sub>1</sub>60 and

 $El_{2}15 - El_{2}60$ ,

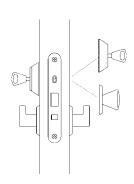
Metal doors El<sub>1</sub>15 - El<sub>1</sub>120 and

El<sub>2</sub>15 - El<sub>2</sub>120

Mortise standard Please see page 57



### ABLOY® 4570



Cylinder mortise lock with an automatically deadlocking latchbolt for interior doors. Deadlocking is controlled by a snib in the front plate.

Snib position:

UP = Deadlocking, latchbolt protrudes 20 mm. The lock can be opened only with a key or a thumbturn.

DOWN = Latchbolt protrudes 14 mm.

The lock can also be opened with lever handles.

Striker plate 0043, 0045, 0053, 0055, 0068, 0068B

Other striker plates

see page 37-38

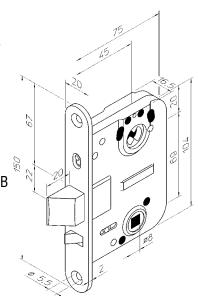
Finish Fe/ZL

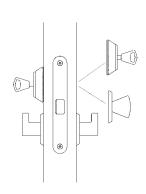
Cylinder ABLOY® N, T, U, SCAND

Fire resistance

Mortise standard SFS 5210

SS 81 73 82





Cylinder lock case for interior doors. A turn of the key or thumbturn clockwise throws the latchbolt 20 mm and deadlocks. The lock is opened by turning the key or thumbturn anticlockwise thereby allowing the latchbolt to protrude 14 mm for day mode. The door can then be opened using the lever handles.

Striker plate 0043, 0045, 0053, 0055, 0068, 0068B

Other striker plates see page 37–38

Finish Fe/ZL

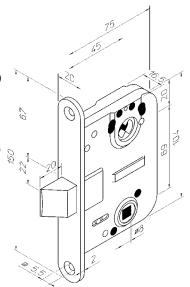
Cylinder ABLOY® N, T, U, SCAND

Fire resistance

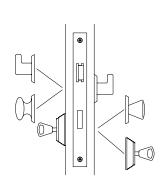
Mortise standard SFS 5210

SS 81 73 82

Please see page 55



## **ABLOY® 4202**



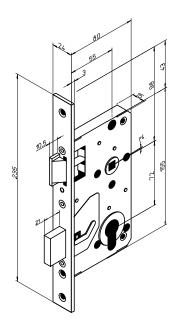
Symmetrical DIN euro cylinder lock for fire doors. The latch is controlled by lever handles or a cylinder and the deadbolt by the cylinder. The deadbolt is protruding 20 mm. The lock can be used with DIN escutcheons and long plates. The handedness can easily be changed by pushing the latch bolt inside the lock case and turning it.

Striker plate 4673

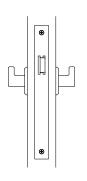
Finish Rt, Ms/KILA

Cylinder Euro DIN

Fire resistance Yes



#### **ABLOY®** 4203

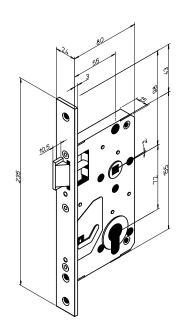


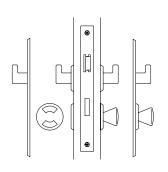
Symmetrical DIN lock for fire doors with handle function. The lock can be used with DIN escutcheons and long plates. The handedness can easily be changed by pushing the latch bolt inside the lock case and turning it.

Striker plate 4673

Finish Rt, Ms/KILA

Fire resistance Yes





Symmetric DIN lock for toilet doors.

The handing of the lock can easily be changed by turning the latch 180°.

The latch is controlled by lever handles and the deadbolt by a toilet thumbturn (8 mm spindle).

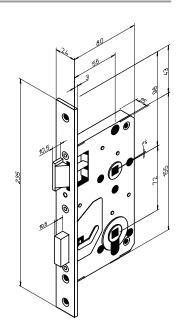
The deadbolt is protruding 10 mm.

Striker plate 4673

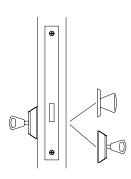
Finish Rt, Ms/KILA

Fire resistance -

Mortise standard Please see page 58



## **ABLOY® 4208**



Symmetrical DIN lock with deadbolt function.

The deadbolt is controlled by the cylinder. The deadbolt is protruding

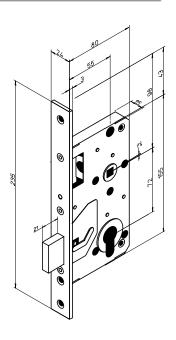
20 mm. The lock can be used with DIN escutcheons and long plates.

Striker plate 4673

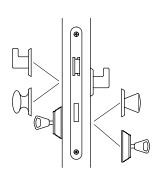
Finish Rt, Ms/KILA

Cylinder Euro DIN

Fire resistance -



#### ABLOY® 4292



Symmetrical DIN euro cylinder lock for fire doors.
The latch is controlled by lever handles or a cylinder and the deadbolt by the cylinder. The deadbolt is protruding 20 mm. The lock can be used with DIN escutcheons and long plates. The handedness can easily be changed by pushing the latch bolt inside the lock case and turning it.

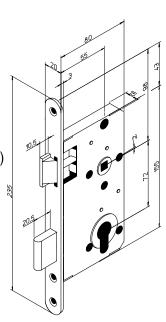
Striker plate 0029, 4667, 4669 (Finish Fe/JME, Fe/ZL)

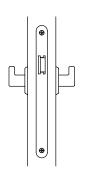
Striker plate 4673 (Finish Rt, Ms/KILA)

Finish for lock case Fe/JME, Fe/ZL, Rt, Ms/KILA

Cylinder Euro DIN

Fire resistance Yes





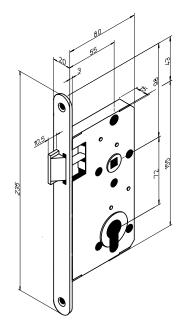
Symmetrical DIN lock for fire doors with handle function. The lock can be used with DIN escutcheons and long plates. The handedness can easily be changed by pushing the latch bolt inside the lock case and turning it.

Striker plate 0029, 4667, 4669 (Finish Fe/JME, Fe/ZL)

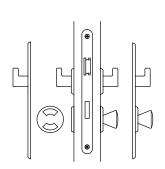
Striker plate 4673 (Finish Rt, Ms/KILA)

Finish for lock case Fe/JME, Fe/ZL, Rt, Ms/KILA

Fire resistance Yes



#### ABLOY® 4297



Symmetric DIN lock for toilet doors.

The handing of the lock can easily be changed by turning the latch 180°.

The latch is controlled by lever handles and the deadbolt by a toilet thumbturn (8 mm spindle). The deadbolt is protruding 10 mm.

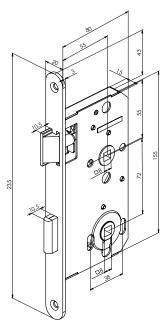
Striker plate 0029, 4667, 4669 (Finish Fe/JME, Fe/ZL)

Striker plate 4673 (Finish Rt, Ms/KILA)

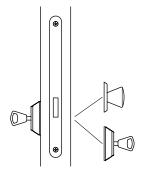
Finish for lock case Fe/JME, Fe/ZL, Rt, Ms/KILA

Fire resistance -

Mortise standard Please see page 59



#### **ABLOY®** 4298



Symmetrical DIN lock with deadbolt function.

The deadbolt is controlled by the cylinder. The deadbolt is protruding

20 mm. The lock can be used with DIN escutcheons and long plates.

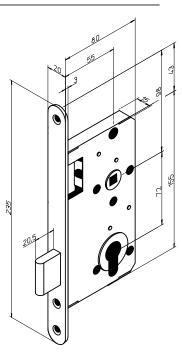
Striker plate 0029, 4667, 4669 (Finish Fe/JME, Fe/ZL)

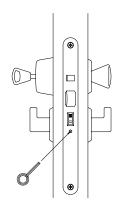
Striker plate 4673 (Finish Rt, Ms/KILA)

Finish for lock case Fe/JME, Fe/ZL, Rt, Ms/KILA

Cylinder Euro DIN

Fire resistance -





Cylinder lock case with an automatically deadlocking latchbolt. The lock must always be equipped with handles on both inside and outside. The deadlocking is controlled by a snib in the forend. When the snib is in deadlocking mode, the door is opened by turning the outside key 180° or the inside thumbturn 90°. The handles are then activated, and the latchbolt can be retracted.

Snib position:

UP = Deadlocking, latchbolt protrudes 21 mm. The lever handles are activated by the key or the thumbturn.

DOWN = Latchbolt protrudes 14 mm.

The door is opened with the lever handles.

The lock case LC102 is fitted with a feature to prevent unauthorized use of the snib. The snib is locked to the deadlocking mode by turning a set screw, located below the snib, about two turns anticlockwise by a hexagonal key, until the screw stops and is opened by turning the screw clockwise.

LC102X is the microswitch version of the lock. The switch changes it's status when the bolt has protruded to 21 mm. Following striker plates are recommended to be used with a microswitch locking box: 4692, 4693.

Striker plate: 4690, 4691, LP711, LP714, LP721, LP731

Finish: Fe/ZL

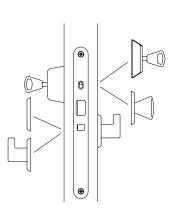
Cylinder: ABLOY® C, N, T, U

Fire resistance: Wooden doors  $El_115 - El_1 30$  and  $El_215 - El_2 30$ ,

Metal doors  $El_115 - El_1120$  and  $El_215 - El_2120$ 

Mortise standard: OneFit mortise. Please see page 59

## ABLOY® LC190



A cylinder lock case with an automatically deadlocking latchbolt. The latchbolt is deadlocked when both triggering bolt and

latchbolt are retained inside the lock case.

The deadlocking is controlled by a snib in the forend. The lock case is fitted with at feature to prevent unauthorized use of the snib. The snib can be moved by turning first the key or thumbturn.

#### Snib position:

UP = Deadlocking, latchbolt protrudes 21 mm. The lock can be opened only with a key or a thumbturn.

DOWN = Latchbolt protrudes 14 mm. The lock can also be opened with the lever handles.

LC190X is the microswitch version of the lock. The switch changes it's status when the latchbolt protrudes 21 mm. Following striker plates are recommended to be used with a microswitch locking box: 4692, 4693.

Striker plate: 4690, 4691, LP711, LP714, LP721, LP731

Finish: Fe/ZL

Cylinder: ABLOY® C, N, T, U

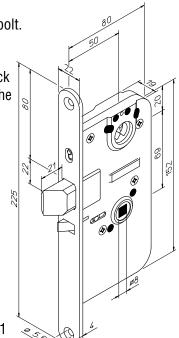
Fire resistance: Wooden doors El<sub>1</sub>15 - El<sub>1</sub>30 and

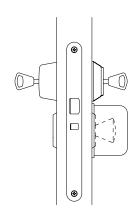
 $El_{2}15 - El_{2}30$ ,

Metal doors El<sub>1</sub>15 - El<sub>1</sub>120 and

 $El_215 - El_2120$ 

Mortise standard: OneFit mortise





Cylinder lock case for emergency exits. The latchbolt deadlocks automatically when the door is closed, protruding 21 mm.

The lock case is suitable for use with a double cylinder and an emergency exit thumbturn. The bolt is opened with either the key or the emergency thumbturn.

LC193X is the microswitch version of the lock. The switch changes it's status when the latchbolt protrudes 21 mm. Following striker plates are recommended to be used with a microswitch locking box: 4692, 4693.

Striker plate: 4690, 4691, LP711, LP714, LP721, LP731

Finish: Fe/ZL

Cylinder: ABLOY® C, N, T, U

Fire resistance: Wooden doors El<sub>1</sub>15 - El<sub>1</sub>30 and

El<sub>2</sub>15 - El<sub>2</sub>30,

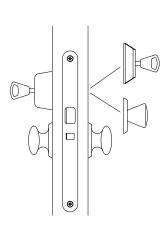
Metal doors El<sub>1</sub>15 - El<sub>1</sub>120 and

 $El_215 - El_2120$ 

Mortise standard: OneFit mortise

Please see page 59

## ABLOY® LC194



Lock case with an automatically deadlocking latchbolt. The latchbolt is deadlocked when both triggering bolt and latchbolt are retained inside the lock case. The latchbolt protrudes to 21 mm when the door is closed.

The lock has no lever handle operation. The bolt is opened with either a key or a thumbturn.

LC194X is the microswitch version of the lock. The switch changes it's status when the bolt protrudes 21 mm.

Following striker plates are recommended to be used with a microswitch locking box: 4692, 4693.

Striker plate: 4690, 4691, LP711, LP714,

Finish: Fe/ZL

Cylinder: ABLOY® C, N, T, U

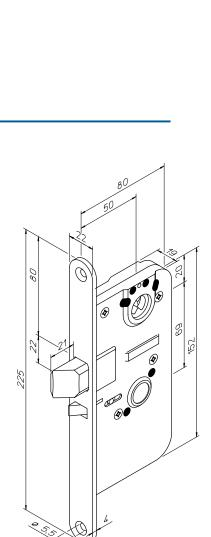
Fire resistance: Wooden doors El<sub>1</sub>15 - El<sub>1</sub>30 and

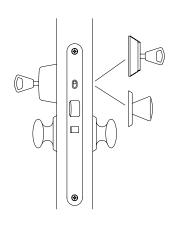
 $El_{2}15 - El_{2}30$ ,

Metal doors El<sub>1</sub>15 - El<sub>1</sub>120 and

El<sub>2</sub>15 - El<sub>2</sub>120

Mortise standard: OneFit mortise





Lock case with an automatically deadlocking latchbolt. The latchbolt is deadlocked when both triggering bolt and latchbolt are retained inside the lock case.

Deadlocking is controlled by a snib in the front plate.

The lock cases fitted with at feature to prevent unauthorized use of te snib.

The snib can be moved by turning first the key or thumbturn. The lock has no lever handle operation.

#### Snib position:

UP = Deadlocking, latchbolt protrudes 21 mm. The lock can be opened only with a key or a thumbturn.

DOWN = Latchbolt is retained inside the lock case.

LC195X is the microswitch version of the lock. The switch changes it's status when the bolt protrudes 21 mm. Following striker plates are recommended to be used with a microswitch locking box: 4692, 4693.

Striker plate: 4690, 4691, LP711, LP714, LP721, LP731

Finish: Fe/ZL

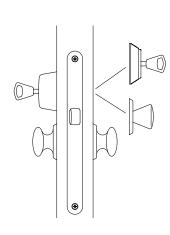
Cylinder: ABLOY® C, N, T, U

Fire resistance

Mortise standard: OneFit mortise

Please see page 59

## ABLOY® LC197



Cylinder lock case with a cylinder function for fire doors. The lock is opened by a key or a thumbturn.

The non-deadlocking latchbolt protrudes 14 mm. The lock can also be used with electromechanical striker plates.

Striker plate: 4690, 4691, LP711, LP714,

LP721, LP731

Finish: Fe/ZL

Cylinder: ABLOY® C, N, T, U

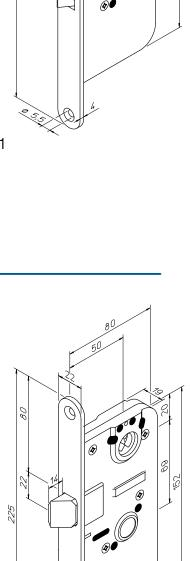
Fire resistance: Wooden doors El<sub>1</sub>15 - El<sub>1</sub>30 and

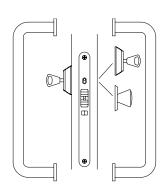
 $El_{2}15 - El_{2}30$ ,

Metal doors El<sub>1</sub>15 - El<sub>1</sub>120 and

 $El_215 - El_2120$ 

Mortise standard: OneFit mortise





Cylinder lock case with an automatically deadlocking hookbolt for folding and sliding doors. The deadlocking is controlled by a snib in the forend.

#### Snib position:

UP = Deadlocking, when the door is closed. The lock can be opened with a key or a thumbturn. DOWN = Hookbolt is retained inside the lock case.

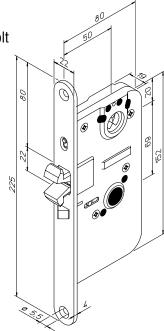
Striker plate: 4662 Finish: Fe/ZL

Cylinder: ABLOY® C, N, T, U

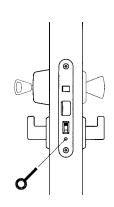
Fire resistance -

Mortise standard: OneFit mortise

Please see page 59



## ABLOY® LC100



Lock case with an automatically deadlocking latchbolt. The lock must always be equipped with handles, as the latchbolt is retracted with the handles only. The deadlocking is controlled by a snib in the forend. When the snib is in deadlocking mode, the door is opened by turning the outside key 180° or the inside thumbturn 90°. The handles are then activated, and the latchbolt can be retracted.

#### Snib position:

UP = Deadlocking, latchbolt protrudes 21 mm. The lever handles are activated by the key or the thumbturn.

DOWN = Latchbolt protrudes 14 mm.

The door is opened with the lever handles.

The lock case LC100 is fitted with a feature to prevent unauthorized use of the snib. The snib is locked to the deadlocking mode by turning a set screw, located below the snib, about two turns anticlockwise by a hexagonal key, until the screw stops and is opened by turning the screw clockwise.

LC100X is the microswitch version of the lock. The switch changes it's status when the bolt has protruded to 21 mm. Following striker plates are recommended to be used with a microswitch locking box: 4692, 4693.

Striker plate 4690, 4691, LP711, LP714, LP721, LP731

Finish Fe/ZL

Cylinder ABLOY® C, N, T, U

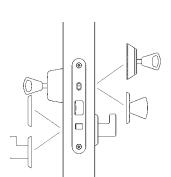
Fire resistance: Wooden doors El<sub>1</sub>15 – El<sub>1</sub>60 and

 $El_{2}15 - El_{2}60$ ,

Metal doors El<sub>1</sub>15 - El<sub>1</sub>120 and

 $El_215 - El_2120$ 

Mortise standard SFS 5209



Lock case with an automatically deadlocking latchbolt. The deadlocking is controlled by a snib in the forend. Snib position:

UP = Deadlocking, latchbolt protrudes 21 mm. The lock can be opened only with a key or a thumbturn.

DOWN = Latchbolt protrudes 14 mm. The lock can also be opened with the lever handles.

4190X is the microswitch version of the lock. The switch changes it's status when the latchbolt leaves its day locking position, i.e. the bolt protrudes 15 mm or more. Following striker plates are recommended to be used with a microswitch locking box: 4692, 4693.

Striker plate 4690, 4691, LP711, LP714, LP721, LP731

Finish Fe/ZL

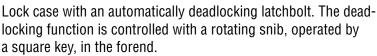
Cylinder ABLOY® C, N, T, U

Fire resistance: Wooden doors El<sub>1</sub>15 – El<sub>1</sub>60 and El<sub>2</sub>15 – El<sub>2</sub>60,

Metal doors El<sub>1</sub>15 - El<sub>1</sub>120 and El<sub>2</sub>15 - El<sub>2</sub>120

Mortise standard SFS 5209. Please see page 60





Snib function:

TURN CLOCKWISE = Deadlocking, latchbolt protrudes 21 mm.

The lock can be opened only with a key or a thumbturn.

TURN ANTICLOCKWISE = Latchbolt protrudes 14 mm.

The lock can also be opened with the lever handles.

4190TX is the microswitch version of the lock. The switch changes it's status when the latchbolt leaves its day locking

position, i.e. the bolt protrudes 15 mm or more. Following striker plates are recommended to be

used with a microswitch locking box: 4692, 4693.

Striker plate

4690, 4691, LP711, LP714, LP721, LP731

Finish

Fe/ZL

Cylinder

ABLOY® C, N, T, U

Fire resistance: Wooden doors El<sub>1</sub>15 – El<sub>1</sub>60 and El<sub>2</sub>15 – El<sub>2</sub>60,

Metal doors  $El_115 - El_1120$  and  $El_215 - El_2120$ 

Mortise standard SFS 5209. Please see page 60

#### ABLOY® LC204

Lock case with an automatically deadlocking latchbolt. The deadlocking is controlled by a snib in the forend. Snib position:

UP = Deadlocking, latchbolt protrudes 20 mm. The lock can be opened only with a key or a thumbturn.

DOWN = Latchbolt protrudes 14 mm. The lock can also be opened with the lever handles

opened with the lever handles. LC204X is the microswitch version of the lock. The switch

changes it's status when the latchbolt leaves its day locking position, i.e. the bolt protrudes 15 mm or more. Following striker plates are recommended to be used with a

microswitch locking box: 4692, 4693.

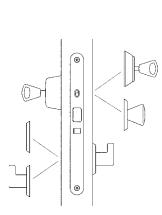
Striker plate 4690, 4691, LP711, LP714, LP721, LP731

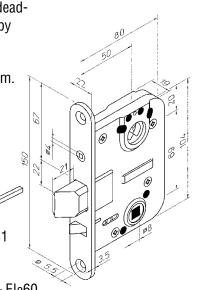
Finish Fe/ZL

Cylinder ABLOY® C, N, T, U

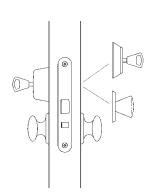
Fire resistance Yes

 $Mortise\ standard\quad SFS\ 5208,\ SS\ 81\ 73\ 83$ 









Lock case with an automatically deadlocking latchbolt. The latchbolt protrudes to 21 mm when the door is closed. The lock has no lever handle operation. The bolt is opened with either a key or a thumbturn.

4194X is the microswitch version of the lock. The switch changes it's status when the bolt has protruded to 15 mm

or more.

Following striker plates are recommended to be used with a microswitch locking box: 4692, 4693.

Striker plate 4690, 4691, LP711, LP714,

LP721, LP731

Finish Fe/ZL

Cylinder ABLOY® C, N, T, U

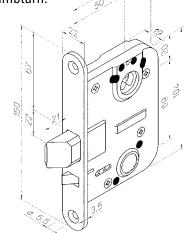
Fire resistance: Wooden doors El<sub>1</sub>15 – El<sub>1</sub>60 and

 $El_{2}15 - El_{2}60$ ,

Metal doors El<sub>1</sub>15 - El<sub>1</sub>120 and

El<sub>2</sub>15 - El<sub>2</sub>120

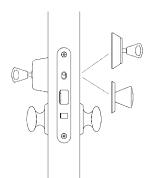
Mortise standard SFS 5209. Please see page 60



## **ABLOY® 4195**

Lock case with an automatically deadlocking latchbolt. The latchbolt can be retained inside the lock case. Deadlocking is controlled by a snib in the front plate. The lock has no lever handle operation.

Snib position:



UP = Deadlocking, latchbolt protrudes 21 mm. The lock can be opened only with a key or a thumbturn.

DOWN = Latchbolt is retained inside the lock case.

The door is kept closed by using a door closer.

4195X is the microswitch version of the lock. The switch changes it's status when the latchbolt leaves its day locking position, i.e. the bolt protrudes 15 mm or more.

Following striker plates are recommended to be used with a

Striker plate 4690, 4691, LP711, LP714, LP721, LP731

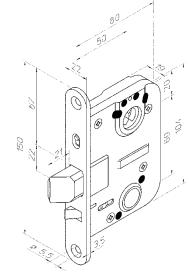
Finish Fe/ZL

Cylinder ABLOY® C, N, T, U

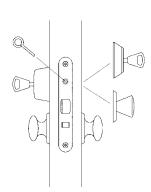
microswitch locking box: 4692, 4693.

Fire resistance

Mortise standard SFS 5209 Please see page 60



## ABLOY® 4195T



Lock case with an automatically deadlocking latchbolt. The latchbolt can be retained inside the lock case and deadlocking is controlled with a rotating snib, operated by a square key, in the forend. The lock has no lever handle function.

Snib function:

TURN CLOCKWISE = Deadlocking, latchbolt protrudes 21 mm. The lock can be opened only with a key or a thumbturn.

TURN ANTICLOCKWISE = Latchbolt is retained inside the lock case. The door is kept closed by using a door closer. 4195TX is the microswitch version of the lock. The switch changes it's status when the latchbolt leaves its day locking position,

i.e. the bolt protrudes 15 mm or more.

Following striker plates are recommended to be used with a microswitch locking box: 4692, 4693.

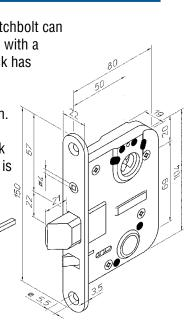
Striker plate 4690, 4691, LP711, LP714, LP721, LP731

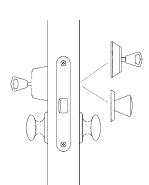
Finish Fe/ZL

Cylinder ABLOY® C, N, T, U

Fire resistance

Mortise standard SFS 5209. Please see page 60





Lock case with a cylinder function for fire doors.

The lock is opened by a key or a thumbturn.

The non-deadlocking latchbolt protrudes 14 mm.

The lock can also be used with electromechanical striker plates.

Following striker plates are recommended to be used with a microswitch locking box: 4692, 4693

Striker plate 4690, 4691, LP711, LP714,

LP721, LP731

Finish Fe/ZL

Cylinder ABLOY® C, N, T, U

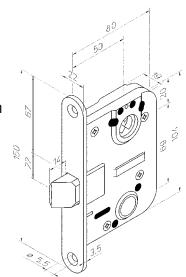
Fire resistance: Wooden doors El<sub>1</sub>15 – El<sub>1</sub>60 and

 $El_{2}15 - El_{2}60$ ,

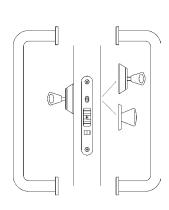
Metal doors El<sub>1</sub>15 – El<sub>1</sub>120 and

 $El_215 - El_2120$ 

Mortise standard SFS 5209. Please see page 60



## **ABLOY® 4960**



Lock case with an automatically deadlocking hookbolt for folding and sliding doors. The deadlocking is controlled by a snib in the forend.

#### Snib position:

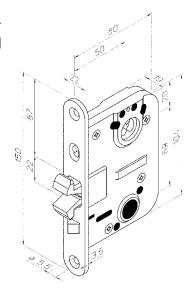
UP = Deadlocking, when the door is closed. The lock can be opened with a key or a thumbturn. DOWN = Hookbolt is retained inside the lock case.

Striker plate 4662 Finish Fe/ZL

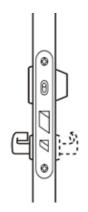
Cylinder ABLOY® C, N, T, U

Fire resistance -

Mortise standard SFS 5209



#### **ABLOY® E4190**



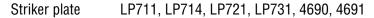
Exit lock cases with automatic deadlocking latchbolt for wooden doors with one blade. The door is opened from outside with a lever handle. The lock case fulfils the requirements of the European standard for exit products SFS-EN179 and SFS-EN1125 and the requirements of the lock case standard SFS-EN12209.

The lock is always opened from the inside by a lever handle, push pad or panic bar.

Deadlocking is controlled by a snib in the front plate. Using of the snib is normally blocked. The snib is released by turning the key.

#### Snib position:

UP = Deadlocking, latchbolt protrudes 17 mm
The lock can be opened from outside by key only and from inside by a lever handle, push pad or panic bar.
DOWN = Latchbolt protrudes 14 mm. The lock can be opened from outside by lever handle also.



Finish Fe/ZL

Cylinder ABLOY® C, N, T, U

Fire resistance: Wooden doors El<sub>1</sub>15 – El<sub>1</sub>60 and

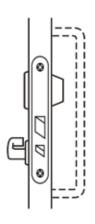
 $El_{2}15 - El_{2}60$ ,

Metal doors El<sub>1</sub>15 - El<sub>1</sub>120 and

El<sub>2</sub>15 - El<sub>2</sub>120

Mortise standard SFS 5209

## ABLOY® E4194



Exit lock case with automatic deadlocking latchbolt for wooden doors with one blade. The door is opened from outside with a door pull.

The lock case fulfils the requirements of the European standard for exit products SFS-EN179 and SFS-EN1125 and the requirements of the lock case standard SFS-EN12209.

The lock is always opened from the inside by a lever handle, push pad or panic bar.

The lock is deadlocked always when the door is closed. Latchbolt protrudes 17 mm.

Striker plate LP711, LP714, LP721, LP731,

4690, 4691

Finish Fe/ZL

Cylinder ABLOY® C, N, T, U

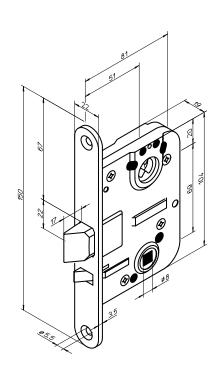
Fire resistance: Wooden doors El<sub>1</sub>15 – El<sub>1</sub>60 and

 $El_215 - El_260$ ,

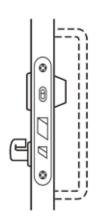
Metal doors El<sub>1</sub>15 - El<sub>1</sub>120 and

 $El_215 - El_2120$ 

Mortise standard SFS 5209



#### ABLOY® E4195



Exit lock case with automatic deadlocking latchbolt for wooden doors with one blade. The door is opened from outside with a door pull.

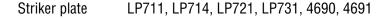
The lock case fulfils the requirements of the European standard for exit products SFS-EN179 and SFS-EN1125 and the requirements of the lock case standard SFS-EN12209.

The lock is always opened from the inside by a lever handle, push pad or panic bar.

Deadlocking is controlled by a snib in the front plate. Using of the snib is normally blocked. The snib is released by turning the key.

## Snib position:

UP = Deadlocking, latchbolt protrudes 17 mm
The lock can be opened from outside by key only and from inside by a lever handle, push pad or panic bar.
DOWN = Latchbolt is retained inside the lock case.

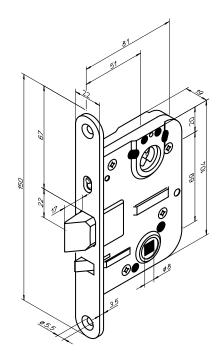


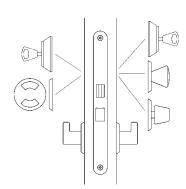
Finish Fe/ZL

Cylinder ABLOY® C, N, T, U

Fire resistance -

Mortise standard SFS 5209





Lock case with a deadbolt protruding 20 mm and a latchbolt. The deadbolt is locked and retracted by turning the key or thumbturn 90°. A further 5° turn will retract the latchbolt as well. The latchbolt is retracted also by the lever handles. LC200X is the microswitch version of the lock. The switch changes it's status when the bolt has protruded to 20 mm.

Striker plate LP712, LP717, LP722, LP732,

0034, 0079

Finish Fe/ZL

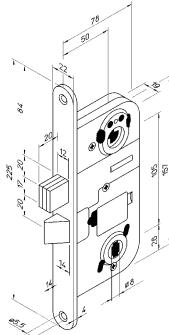
Cylinder ABLOY® N, T, U, SCAND

Fire resistance Yes

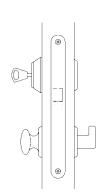
Mortise standard SFS 5208

SS 81 73 83

Please see page 60



## ABLOY® LC202



Lock case with an automatically deadlocking latchbolt and heavy duty springing.

Latchbolt is retracted from the outside by turning the key 90°, or from the inside with the lever handle.

LC202X is the microswitch version of the lock. The switch changes it's status when the latchbolt has deadlocked.

Striker plate LP712, LP717, LP722, LP732, 0034, 0079

Finish Fe/ZL

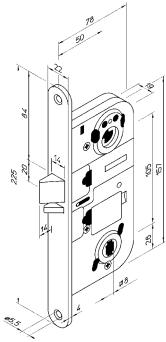
Cylinder ABLOY® N, T, U, SCAND

Fire resistance Yes

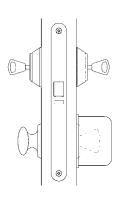
Mortise standard SFS 5208

SS 81 73 83

Please see page 60



## ABLOY® LC203



Lock case with an automatically deadlocking latchbolt for emergency exits.

Latchbolt is retracted from the outside by turning the key 90°, or from the inside by the key or the emergency exit thumbturn.

LC203X is the microswitch version of the lock. The switch changes it's status when the latchbolt has deadlocked.

Striker plate LP712, LP717, LP722, LP732, 0034, 0079

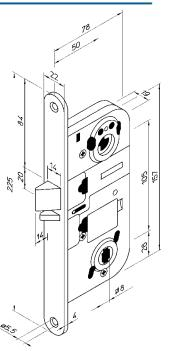
Finish Fe/ZL

Cylinder ABLOY® N, T, U, SCAND

Fire resistance Yes

Mortise standard SFS 5208

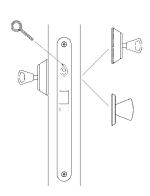
SS 81 73 83



5 5

E E

#### ABLOY® LC205



Lock case with an automatically deadlocking latchbolt. The latchbolt can be retained inside the lock case by sliding down the snib in the forend. The snib can be blocked in up or down position with a special key to prevent unauthorized usage. Latchbolt is retracted from either side by turning the key or thumbturn 90°.

The lock has no lever handle function. The door should be equipped with a door closer and door pull. LC205X is the microswitch version of the lock. The switch changes it's status when the latchbolt has deadlocked.

LP712, LP717, LP722, LP732, 0034, 0079 Striker plate

Finish Fe/ZL

Cylinder ABLOY® N, T, U, SCAND

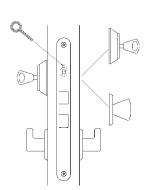
Fire resistance

Mortise standard SFS 5208

SS 81 73 83

Please see page 60

## ABLOY® LC206



Lock case with two latchbolts. The upper latchbolt deadlocks automatically when the door is closed and can be retained inside the lock case by sliding down the snib in the forend.

The snib can be blocked in up or down position with a special key to prevent unauthorized usage.

The latchbolts are opened by turning the key or thumbturn 90°. The lower latchbolt can also be opened by the lever handles.

Striker plate LP712, LP717, LP722, LP732, 0034, 0079

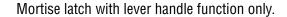
Finish Fe/ZL

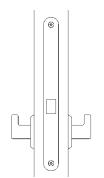
ABLOY® N, T, U, SCAND Cvlinder

Fire resistance Yes Mortise standard SFS 5208 SS 81 73 83

Please see page 60

## ABLOY® LC208





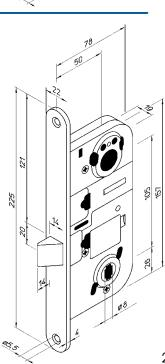
Striker plate LP712, LP717, LP722, LP732, 0034, 0079

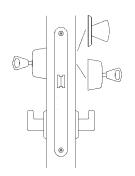
Finish Fe/ZL

Fire resistance Yes

Mortise standard SFS 5208

SS 81 73 83





Security mortise lock (security grade 4 according to EN 12209) with a hardened bolt. The deadbolt has 20 mm bolt throw. The deadbolt is locked and retracted by turning the key

360° or a special thumbturn 180°.

The key can only be removed when the deadbolt is fully locked or retracted.

The latchbolt is retracted by the lever handles only. LC209X is the microswitch version of the lock. The switch changes it's status when deadbolt protrudes moves to 20 mm.

LP710, LP712, LP717, LP722, LP732, 0079 Striker plate

Finish

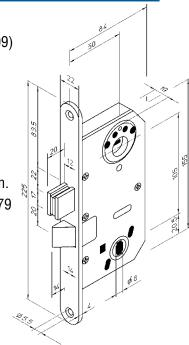
Cvlinder ABLOY® C, N, T, U

Fire resistance Yes

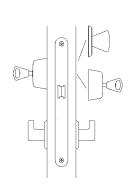
Mortise standard SFS 5208

SS 81 73 83

Please see page 60



## ABLOY® LC209A



Security mortise lock (security grade 5 according to EN 12209) with a hardened bolt and drilling protection. The deadbolt has 20 mm bolt throw. The deadbolt is lockedand retracted by turning the key 360° or a special thumbturn180°. The key can only be removed when the deadbolt is fully locked or retracted.

The latchbolt is retracted by the lever handles only. LC209AX is the microswitch version of the lock. The switch changes it's status when deadbolt moves to 20 mm.

LP710, LP712, LP717, LP722, Striker plate

LP732, 0079

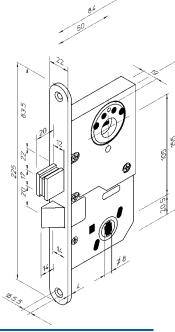
Finish Fe/ZL

ABLOY® C, N, T, U Cylinder

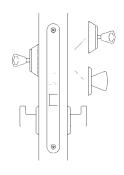
Fire resistance Yes Mortise standard SFS 5208

SS 81 73 83

Please see page 60



## ABLOY® LC210



Security mortise lock (security grade 5 according to EN 12209) with a hardened bolt and drilling protection. The deadbolt has 20 mm bolt throw. The deadbolt is locked and retracted by turning the key 360° or thumbturn 90°.

The key can only be removed when the deadbolt is fully locked or retracted.

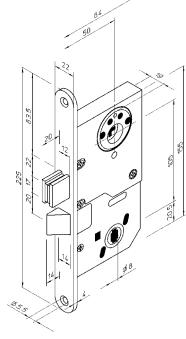
The latchbolt is retracted by the lever handles only. LC210X is the microswitch version of the lock. The switch changes it's status when deadbolt protrudes moves to 20 mm.

LP710, LP712, LP717, LP722, LP732, 0079 Striker plate

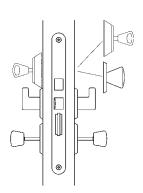
Finish Fe/ZL

Cvlinder ABLOY® C, N, T, U

Fire resistance Yes Mortise standard SFS 5208 SS 81 73 83



#### ABLOY® 451S



Security lock (grade 5 according to EN 12209) featuring two deadbolts and drilling protection. One is controlled by a double cylinder or a cylinder and a thumbturn combination. The other has an 8 lever mechanism giving over 100 000 different key combinations. The upper cylinder deadbolt protrudes 20 mm. The lower hardened deadbolt has also a 20 mm bolt throw with an intermediate locking position. The key can only be withdrawn when the deadbolt is fully locked or retracted. Centre latch enables the opening and closing of door by using lever handles.

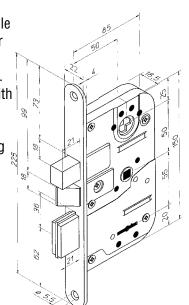
451SX is the microswitch version of the lock. The switch changes it's status during the last  $\frac{1}{4}$  turn of the key for lever mechanism to the locking direction.

Striker plate LP710, 0079 Finish Fe/ZL, Fe/JME

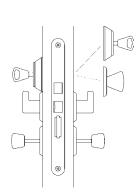
Cylinder ABLOY® N, T, U, SCAND

Fire resistance Yes

Mortise standard Please see page 60



## ABLOY® 451SMP



Security lock (comparable with security grade 4 according to EN 12209) featuring two deadbolts and multipoint module. One deadbolt is controlled by a double cylinder or a cylinder and a thumbturn combination. The other has an 8 lever mechanism giving over 100 000 different key combinations.

The upper cylinder deadbolt protrudes 20 mm.
The lower hardened deadbolt has also a 20 mm.

The lower hardened deadbolt has also a 20 mm bolt throw with an intermediate locking position. The key can only be withdrawn when the deadbolt is fully locked or retracted.

Centre latch enables the opening and closing of door by using lever handles.

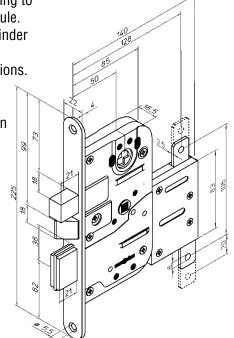
Multipoint module provides several multipoint locking applications, please see page 67.

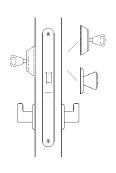
451SMPX is the microswitch version of the lock. The switch changes it's status during the last ¼ turn of the key for lever mechanism to the locking direction.

Striker plate LP710, 0079 Finish Fe/ZL, Fe/JME

Cylinder ABLOY® N, T, U, SCAND

Fire resistance Yes





Security mortise lock (security grade 5 according to EN 12209) with a hardened bolt. The deadbolt has a 20 mm bolt throw. The deadbolt is locked and retracted by turning the key 360° or thumbturn 90°. The key can only be removed when the deadbolt is fully locked or retracted.

The latchbolt is retracted by the lever handles only. 4865X is the microswitch version of the lock. The switch changes it's status when deadbolt moves to 20 mm.

Striker plate LP710, LP712, LP717, LP722,

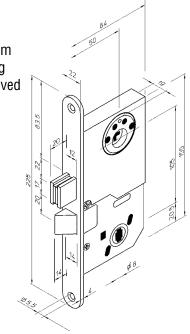
LP732, 0079

Finish Fe/ZL
Cylinder SCAND
Fire resistance Yes

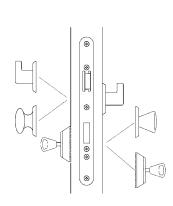
Mortise standard SFS 5208

SS 81 73 83

Please see page 60



## **ABLOY® 4272**



Security lock (security grade 3 according to EN 12209). The hardened hookbolt with intermediate locking positions is locked and retracted by turning the key 360°. The deadbolt protrudes 23 mm. Lock handing can easily be changed by pushing in the latchbolt and turning it 180°.

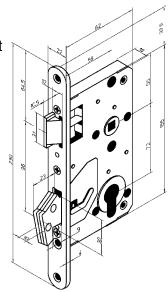
The lock can be used with DIN standard fittings. The lock is applicable also for fire doors.

Drilling protection 404252-B, is available as an optional accessory.

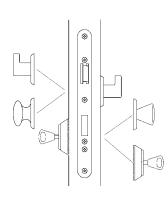
4272X is the microswitch version of the lock. The switch changes the status during the last key throw to the locking direction.

Striker plate LP760 R/L
Finish Fe/ZL
Cylinder Euro DIN
Fire resistance Yes

Mortise standard Please see page 61



## ABLOY® 4272MP



Security lock (security grade 3 according to EN 12209) combined with multipoint module. The hookbolt with intermediate locking position is locked and retracted by turning the

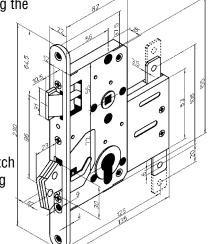
key 360°. The deadbolt protrudes 23 mm. Lock handing can easily be changed by pushing in the latchbolt and turning it 180°. Multipoint module provides several multipoint locking applications, see page 67.

The lock can be used with DIN standard fittings. The lock is applicable also for fire doors.

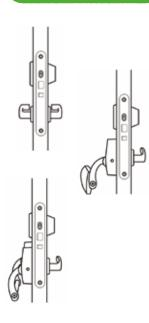
Drilling protection 404252-B, is available as an optional accessory.

4272MPX is the microswitch version of the lock. The switch changes the status during the last key throw to the locking direction.

Striker plate LP760 R/L
Finish Fe/ZL
Cylinder Euro DIN
Fire resistance Yes



## ABLOY® LE180



Exit lock cases with automatic deadlocking latchbolt for wooden doors with one blade. The door is opened from outside with a lever handle. The lock case fulfils the requirements of the European standard for exit products SFS-EN179 and SFS-EN1125 and the requirements of the lock case standard SFS-EN12209. The lock is always opened from the inside by a lever handle, push pad or panic bar.

Deadlocking is controlled by a snib in the front plate. Using of the snib is normally blocked. The snib is released by turning the key.

Snib position:

UP = Deadlocking, latchbolt protrudes 17 mm
The lock can be opened from outside by key only and from inside by a lever handle, push pad or panic bar.
DOWN = Latchbolt protrudes 14 mm. The lock can be opened from outside by lever handle also.

LE180X is the microswitch version of the lock. The switch changes the status when latchbolt is protruded from 14 mm to 17 mm.

Following striker plates are recommended to be used with microswitch version: 4692, 4693.

Striker plate LP711, LP714, LP721, LP731

Finish Fe/ZL

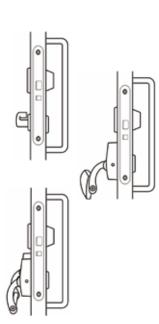
Cylinder ABLOY® C, N, T, U

Fire resistance: Wooden doors  $El_115 - El_130$  and  $El_215 - El_230$ ,

Metal doors  $El_115 - El_1120$  and  $El_215 - El_2120$ 

Mortise standard OneFit mortise

## ABLOY® LE184



Exit lock case with automatic deadlocking latchbolt for wooden doors with one blade. The door is opened from outside with a door pull.

The lock case fulfils the requirements of the European standard for exit products SFS-EN179 and SFS-EN1125 and the requirements of the lock case standard SFS-EN12209. The lock is always opened from the inside by a lever handle, push pad or panic bar.

The lock is deadlocked always when the door is closed. Latchbolt protrudes 17 mm.

LE184X is the microswitch version of the lock. The switch changes the status when latchbolt is protruded from 14 mm to 17 mm.

Following striker plates are recommended to be used with microswitch version: 4692, 4693.

Striker plate LP711, LP714, LP721, LP731

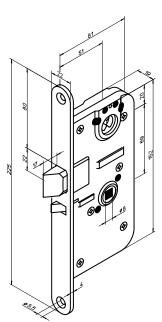
Finish Fe/ZL

Cylinder ABLOY® C, N, T, U

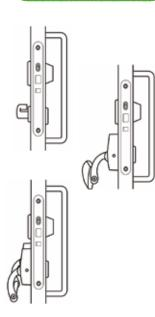
Fire resistance: Wooden doors  $El_115 - El_130$  and  $El_215 - El_230$ ,

Metal doors El<sub>1</sub>15 - El<sub>1</sub>120 and El<sub>2</sub>15 - El<sub>2</sub>120

Mortise standard OneFit mortise



#### ABLOY® LE185



Exit lock case with automatic deadlocking latchbolt for wooden doors with one blade. The door is opened from outside with a door pull. The lock case fulfils the requirements of the European standard for exit products SFS-EN179 and SFS-EN1125 and the requirements of the lock case standard SFS-EN12209. The lock is always opened from the inside by a lever handle, push pad or panic bar.

Deadlocking is controlled by a snib in the front plate. Using of the snib is normally blocked. The snib is released by turning the key.

#### Snib position:

UP = Deadlocking, latchbolt protrudes 17 mm
The lock can be opened from outside by key only and from inside by a lever handle, push pad or panic bar.
DOWN = Latchbolt is retained inside the lock case.

LE185X is the microswitch version of the lock. The switch changes the status when latchbolt is protruded from 14 mm to 17 mm.

Following striker plates are recommended to be used with microswitch version: 4692, 4693.

Striker plate LP711, LP714, LP721, LP731

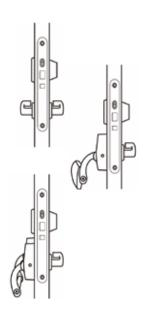
Finish Fe/ZL

Cylinder ABLOY® C, N, T, U

Fire resistance -

Mortise standard OneFit mortise

## **ABLOY® LE181**



Exit lock case with automatic deadlocking latchbolt for the active side of wooden doors with two blades. The door is opened from outside with a lever handle.

The lock case fulfils the requirements of the European standard for exit products SFS-EN179 and SFS-EN1125 and the requirements of the lock case standard SFS-EN12209. The lock is always opened from the inside by a lever handle, push pad or panic bar. The latchbolt protrudes 14 mm.

Deadlocking is controlled by a snib in the front plate. Using of the snib is normally blocked. The snib is released by turning the key.

Snib position:

UP = Deadlocking

The lock can be opened from outside by key only and from inside by a lever handle, push pad or panic bar.

DOWN = Day latching, the lock can be opened from outside by lever handle also

LE181X is the microswitch version of the lock. The switch changes the status when latchbolt is deadlocked.

Passive lock case EXH911, EXB911, EXH915

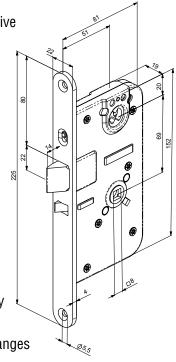
Finish Fe/ZL

Cylinder ABLOY® C, N, T, U

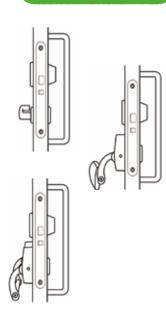
Fire resistance: Wooden doors El<sub>1</sub>15 - El<sub>1</sub>30 and El<sub>2</sub>15 - El<sub>2</sub>30,

Metal doors El<sub>1</sub>15 - El<sub>1</sub>120 and El<sub>2</sub>15 - El<sub>2</sub>120

Mortise standard OneFit mortise



#### ABLOY® LE183



Exit lock case with automatic deadlocking latchbolt for the active side of wooden doors with two blades. The door is opened from outside with a door pull.

The lock case fulfils the requirements of the European standard for exit products SFS-EN179 and SFS-EN1125 and the requirements of the lock case standard SFS-EN12209. The lock is always opened from the inside by a lever handle, push pad or panic bar. The lock is deadlocked always when the door is closed. The latchbolt protrudes 14 mm.

LE183X is the microswitch version of the lock. The switch changes the status when latchbolt is deadlocked.

Passive lock case EXH911, EXB911, EXH915

Finish Fe/ZL

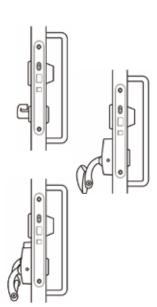
ABLOY® C, N, T, U Cylinder

Wooden doors  $El_115$  -  $El_130$  and  $El_215$  -  $El_230$ , Fire resistance:

Metal doors El<sub>1</sub>15 - El<sub>1</sub>120 and El<sub>2</sub>15 - El<sub>2</sub>120

Mortise standard OneFit mortise

## ABLOY® LE186



Exit lock case with automatic deadlocking latchbolt for the active side of wooden doors with two blades. The door is opened

from outside with a door pull.

The lock case fulfils the requirements of the European standard for exit products SFS-EN179 and SFS-EN1125 and the requirements of the lock case standard SFS-EN12209. The lock is always opened from the inside by a lever handle, push pad or panic bar.

The latchbolt protrudes 14 mm.

Deadlocking is controlled by a snib in the front plate. Using of the snib is normally blocked. The snib is released by turning the key.

Snib position:

UP = Deadlocking

The lock can be opened from outside by key only and from inside by a lever handle, push pad or panic bar. DOWN = Latchbolt is retained inside the lock case.

LE186X is the microswitch version of the lock. The switch changes the status when latchbolt is deadlocked.

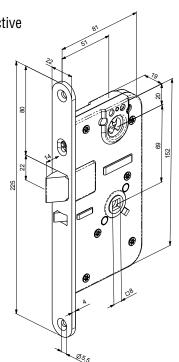
Passive lock case EXH911, EXB911, EXH915

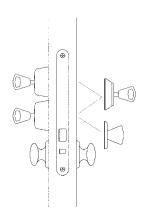
Finish Fe/ZL

ABLOY® C, N, T, U Cylinder

Fire resistance

Mortise standard OneFit mortise





Double cylinder lock case with an automatically deadlocking latchbolt. The latchbolt protrudes 21 mm. The lock is opened with a key or a thumbturn.

The lock can be used in doors, which should be deadlocked always when they are closed.

LC120X is the microswitch version of the lock. The switch changes it's status when the latchbolt protrudes 15 mm or more.

Striker plates to be used with a microswitch locking box: 4692, 4693.

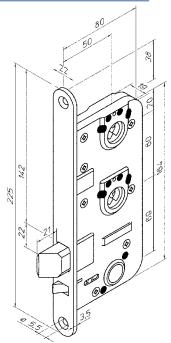
Striker plate 4690, 4691, LP711, LP714, LP721, LP731

Finish Fe/ZL

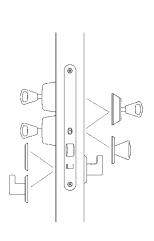
Cylinder ABLOY® C, N, T, U

Fire resistance Yes

Mortise standard Please see page 62



# ABLOY® LC121



Double cylinder lock case with an automatically deadlocking latchbolt. The deadlocking is controlled by a snib in the front plate.

Snib position:

UP = Deadlocking, latchbolt protrudes 21 mm. The lock can be opened only with a key or a thumbturn.

DOWN = Latchbolt protrudes 14 mm.

The lock can be opened also with lever handles.

LC121X is the microswitch version of the lock. The switch changes it's status when the latchbolt leaves its day locking position, i.e. the bolt protrudes 15 mm or more. Striker plates to be used with a microswitch locking box: 4692, 4693.

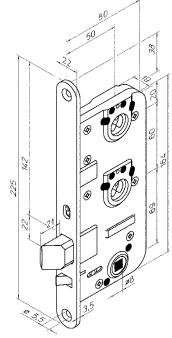
4690, 4691, LP711, LP714, LP721, LP731 Striker plate

Finish Fe/ZL

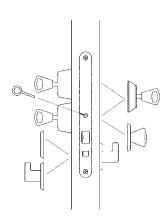
Cylinder ABLOY® C, N, T, U

Fire resistance Yes

Mortise standard Please see page 62



## ABLOY® LC121T



Double cylinder lock case with an automatically deadlocking latchbolt. The deadlocking function is controlled with a rotating snib, operated by a square key, in the forend. Snib function:

TURN CLOCKWISE = Deadlocking, latchbolt protrudes 21 mm. The lock can be opened only with a key or thumbturn.

TURN ANTICLOCKWISE = Latchbolt protrudes 14 mm.

The lock can be opened with a lever handle also.

LC121TX is the microswitch version of the lock. The switch changes it's status when the latchbolt leaves its day locking position, i.e. the bolt protrudes 15 mm or more. Striker plates to be used with a microswitch locking box: 4692, 4693.

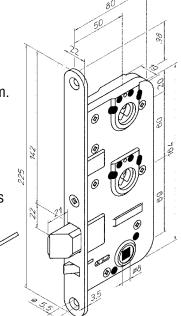
Striker plate 4690, 4691, LP711, LP714,

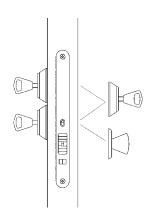
LP721, LP731

Finish Fe/ZL

ABLOY® C, N, T, U Cylinder

Fire resistance Yes





Double cylinder lock case with an automatically deadlocking hookbolt for folding and sliding doors. The deadlocking is controlled by the snib in the forend.

#### Snib position:

UP = Deadlocking, when the door is closed. The lock can be opened with a key or thumbturn.

DOWN = Hookbolt is retained in the lock case.

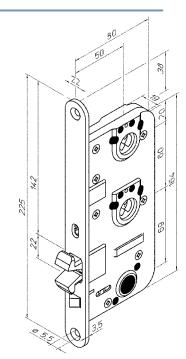
Striker plate 4662

Finish Fe/ZL

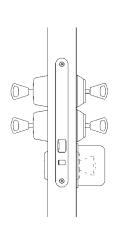
Cylinder ABLOY® C, N, T, U

Fire resistance -

Mortise standard Please see page 62



## ABLOY® LC123



Double cylinder lock case with an automatically deadlocking latchbolt for emergency exit doors. Latchbolt protrudes 21 mm. The lock case has a double cylinder and an exit thumbturn. The lock can be opened with a key or an exit thumbturn. LC123X is the microswitch version of the lock. The switch changes it's status when the latchbolt protrudes 15 mm or more.

Striker plates to be used with a microswitch locking box: 4692, 4693.

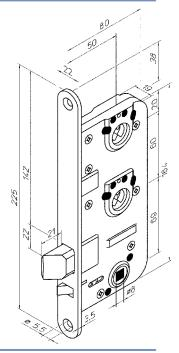
Striker plate 4690, 4691, LP711, LP714, LP721, PL731

Finish Fe/ZL

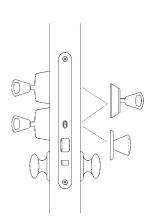
Cylinder ABLOY® C, N, T, U

Fire resistance Yes

Mortise standard Please see page 62



#### ABLOY® LC125



Double cylinder lock case with an automatically deadlocking latchbolt. The latchbolt can be retained inside the lock case. The lock has no lever handle function.

The deadlocking is controlled by a snib in the forend. Snib position:

UP = Deadlocking, latchbolt protrudes 21 mm. The lock can be opened with a key or thumbturn.

DOWN = Latchbolt is retained inside the lock case.

LC125X is the microswitch version of the lock. The switch changes it's status when the latchbolt protrudes 15 mm or more

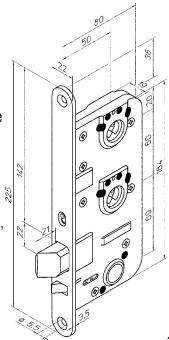
Striker plates to be used with a microswitch locking box: 4692, 4693.

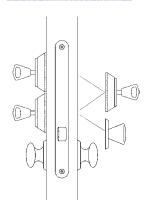
Striker plate 4690, 4691, LP711, LP714, LP721, LP731

Finish Fe/ZL

Cylinder ABLOY® C, N, T, U

Fire resistance





Double cylinder lock case for fire doors. The lock has a cylinder function only and is opened with a key or thumbturn. The latchbolt protrudes 14 mm. The lock can be used with electromechanical striker plate also. Striker plates to be used with a microswitch locking box: 4692, 4693.

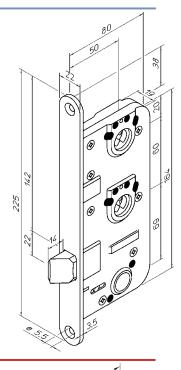
Striker plate 4690, 4691, LP711, LP714, LP721, LP731

Finish Fe/ZL

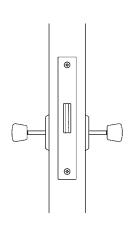
Cylinder ABLOY® C, N, T, U

Fire resistance Yes

Mortise standard Please see page 62



### ABLOY® 428



Security lock (comparable with security grade 4 according to EN 12209) with more than 100 000 different key combinations. The key can only be removed when

the deadbolt is fully locked or retracted.

The deadbolt protrudes 20 mm.

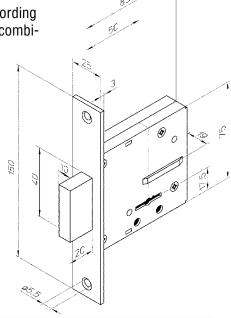
The lock is able to be keyed alike with 2928 lock. 428X is the microswitch version of the lock. The switch changes the status during the last 1/4 turn of the key to the locking direction.

Striker plate 0036, 0065

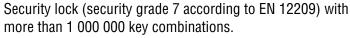
Finish Fe/ZL

Fire resistance -

Mortise standard Please see page 62



# ABLOY® SL905



The lock is equipped with a hardened hook bolt, which is locked by turning the key 360°.

The patented key can only be removed when the deadbolt is fully locked or retracted.

The hookbolt protrudes 20 mm.

The lock can be easily installed into the same mortise as ABLOY $^{\tiny{\circledR}}$  428 security lock.

SL905X is the microswitch version of the lock.

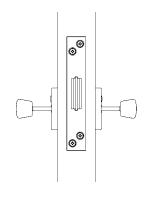
The switch changes the status during the last

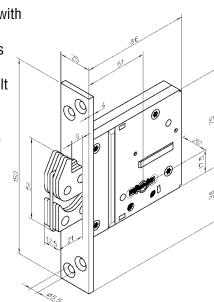
1/4 turn of the key to the locking direction.

Striker plate LP780, LP81

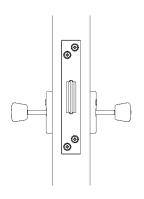
Finish Fe/ZL

Fire resistance -





## ABLOY® SL905MP



Security lock (security grade 7 according to EN 12209) with more than 1 000 000 key combinations with multipoint module.

The lock is equipped with a hardened hook bolt, which is locked by turning the key 360°.

The patented key can only be removed when the deadbolt is fully locked or retracted.

The hookbolt protrudes 20 mm.

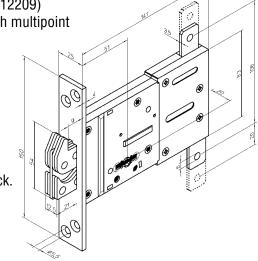
Multipoint module provides several multipoint locking applications, please see page 67. SL905MPX is the microswitch version of the lock. The switch changes the status during the last

1/4 turn of the key to the locking direction.

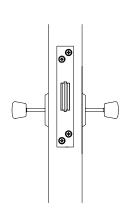
Finish Fe/ZL Fire resistance –

Striker plate

Mortise standard Please see page 62



## ABLOY® SL928



Security lock (security grade 7 according to EN 12209) with 100 000 key combinations. The lock is equipped with a hardened hook bolt, which is locked by turning the key 360°.

LP780. LP81

The key can only be removed when the deadbolt is fully locked or retracted.

The hookbolt protrudes 20 mm.

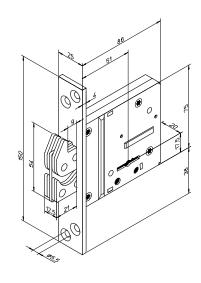
The lock can be easily installed into the same mortise as ABLOY® 428 security lock.

SL928X is the microswitch version of the lock. The switch changes the status during the last ¼ turn of the key to the locking direction.

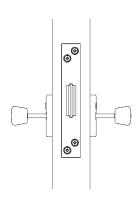
Striker plate LP780, LP81

Finish Fe/ZL Fire resistance –

Mortise standard Please see page 62



## ABLOY® SL928MP



Security lock (security grade 7 according to EN 12209) with 100 000 key combinations with multipoint module. The lock is equipped with a hardened hook bolt, which is locked by turning the key 360°. The key can only be removed whenthe deadbolt is fully locked or retracted.

The hookbolt protrudes 20 mm.

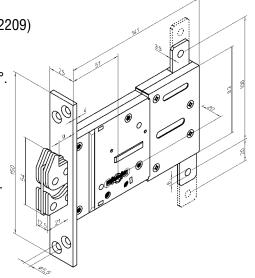
Multipoint module provides several multipoint locking applications, please see page 67.

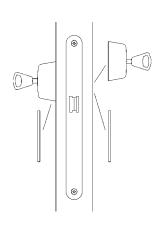
SL928MPX is the microswitch version of the lock. The switch changes the status during the last 1/4 turn of the key to the locking direction.

Striker plate LP780, LP81

Finish Fe/ZL

Fire resistance





Security lock case (comparable with security grade 5 according to EN 12209) with hardened bolt and drilling protection. The key can only be removed when the deadbolt is fully locked or retracted.

4181X is the microswitch version of the lock. The switch changes it's status when deadbolt moves to 20 mm.

Striker plate 4690, 4691, LP710, LP711,

LP714, LP721, LP731

Finish Fe/ZL

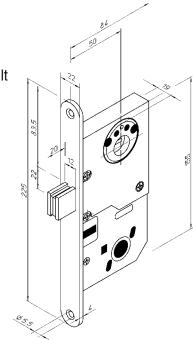
Cylinder ABLOY® C, N, T, U

Fire resistance -

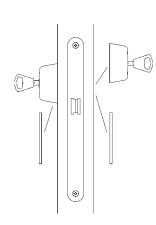
Mortise standard SFS 5208

SS 81 73 83

Please see page 60



#### ABLOY® LC211



Security mortise lock case (comparable with security grade 5 according to EN 12209) with hardened deadbolt and drilling protection.

The deadbolt has a 20 mm bolt throw. The deadbolt is locked and retracted by turning the key or thumbturn 360°. The key can only be removed when the deadbolt is fully locked or retracted.

LC211X is the microswitch version of the lock. The switch changes it's status when deadbolt moves to 20 mm.

Striker plate 4690, 4691, LP710, LP712, LP717,

LP722, LP732

Finish Fe/ZL

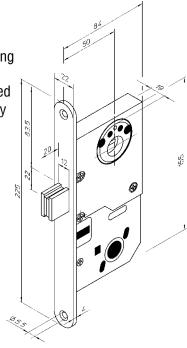
Cylinder ABLOY® N, T, U

Fire resistance -

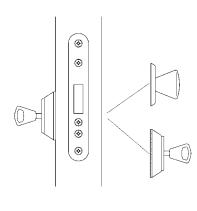
Mortise standard SFS 5208

SS 81 73 83

Please see page 60



#### **ABLOY® 4232**



Security lock (comparable with security grade 3 according to EN 12209). The hardened hookbolt with intermediate locking position is locked and retracted by turning the key 360°.

The deadbolt protrudes 23 mm.

The lock can be used with DIN standard fittings. Drilling protection 404252-B, is available as an optional accessory.

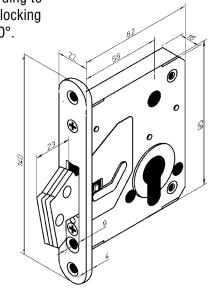
4232X is the microswitch version of the lock. The switch changes the status during the last key throw to the locking direction.

Striker plate 0036, 0065, LP763

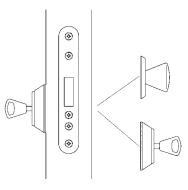
Finish Fe/ZL

Cylinder Euro DIN

Fire resistance -



## ABLOY® 4232MP



Security lock (comparable with security grade 3 according to EN 12209) combined with multipoint module. The hardened

hookbolt with intermediate locking position is locked and retracted by turning the key 360°. The deadbolt protrudes

23 mm. Multipoint module provides several multipoint locking applications, please see page 67.

The lock can be used with DIN standard fittings. Drilling protection 404252-B, is available as an optional accessory.

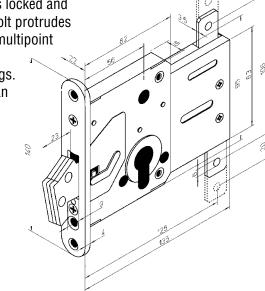
4232MPX is the microswitch version of the lock.

The switch changes the status during the last key throw to the locking direction.

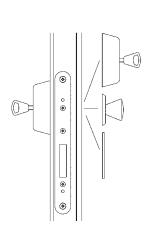
Striker plate 0036, 0065, LP763 Finish Fe/ZL Cvlinder Euro DIN

Fire resistance

Mortise standard Please see page 63



## ABLOY® LC306



Security lock case (comparable with security grade 5 according to EN 12209) for narrow profile doors.

Operates with key from either side with a double cylinder or from outside with a cylinder and inside with a special thumbturn or from one side only with a single cylinder.

The key can only be removed when the hardened hookbolt is fully locked or retracted.

LC306X is the microswitch version of the lock. The switch changes the status when the hookbolt moves from unlocked to locked position.

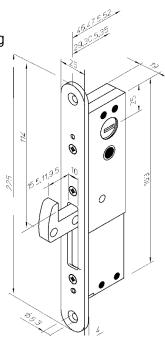
Striker plate 4655, LP707

Fe/ZL Finish

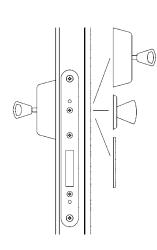
Cylinder ABLOY® C, N, T, U

Fire resistance

Mortise standard Please see page 63



## ABLOY® LC306H



Security lock case (comparable with security grade 5 according to EN 12209) with hookbolt, reinforced against pulling loads for narrow profile sliding doors.

Operates with key from either side with a double cylinder or from outside with a cylinder and inside with a special thumbturn or from one side only with a single cylinder.

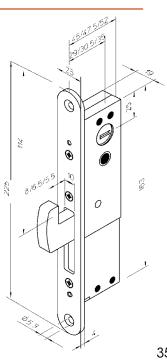
The key can only be removed when the hardened hookbolt is fully locked or retracted.

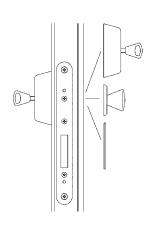
LC306HX is the microswitch version of the lock. The switch changes the status when the hookbolt moves from unlocked to locked position.

Striker plate LP708 Finish Fe/ZL

Cvlinder ABLOY® C, N, T, U

Fire resistance





Security lock case (comparable with security grade 5 according to EN 12209) for narrow profile doors.

Operates with key from either side with a double cylinder or from outside with a cylinder and inside with a thumbturn or from one side only with a single cylinder.

The key can only be removed when the hardened hookbolt is fully locked or retracted.

LC307X is the microswitch version of the lock. The switch changes the status when the hookbolt moves from unlocked to locked position.

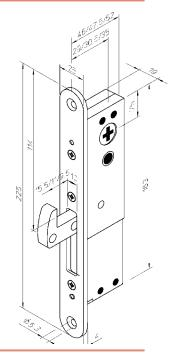
Striker plate 4655, LP707

Finish Fe/ZL

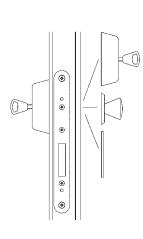
Cylinder ABLOY® N, T, U, SCAND

Fire resistance -

Mortise standard Please see page 63



# ABLOY® LC307H



Security lock case (comparable with security grade 5 according to EN 12209) with hookbolt, reinforced against pulling loads for narrow profile sliding doors.

Operates with key from either side with a double cylinder or from outside with a cylinder and inside with a thumbturn or from one side only with a single cylinder.

The key can only be removed when the hardened hookbolt is fully locked or retracted.

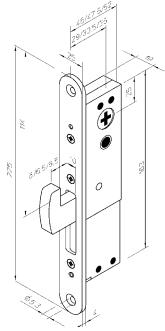
LC307HX is the microswitch version of the lock. The switch changes the status when the hookbolt moves from unlocked to locked position.

Striker plate LP708 Finish Fe/ZL

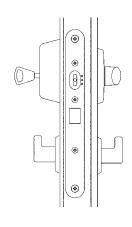
Cylinder ABLOY® N, T, U, SCAND

Fire resistance -

Mortise standard Please see page 63



## ABLOY® LC300



Non-deadlocking mortise lock for narrow profile entrance doors. The lock is opened by a key or a thumbturn

(or handles if in use).

Can be used with electromechanical striker plate.
The sliding button is locked in the MIDDLE position.
LC300X is the microswitch version of the lock. The switch

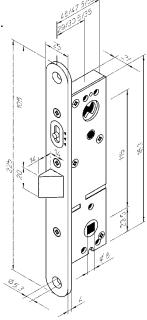
changes it's status when the latchbolt protrudes 9 mm or more.

Striker plate 4613, 4614, LP702, LP703

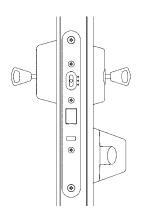
Finish Fe/ZL

Cylinder ABLOY® C, N, T, U, SCAND

Fire resistance El<sub>1</sub>15-El<sub>1</sub>60 and El<sub>2</sub>15-El<sub>2</sub>60



### ABLOY® LC301



Automatically deadlocking lock for narrow profile emergency exit doors. The lock can be opened either with a key (outside and inside) or by using an emergency thumbturn (sliding snib in UP position).

Latchbolt can be retained inside the lock case (sliding snib in DOWN position).

Sliding snib is released only when turning the key.

LC301X is the microswitch version of the lock. The switch changes it's status when the latchbolt protrudes 9 mm or more.

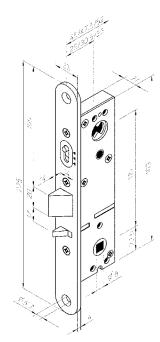
Striker plate 4613, 4614, LP702, LP703

Finish Fe/ZL

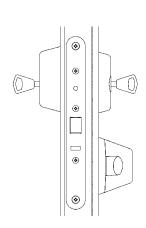
Cylinder ABLOY® C, N, T, U, SCAND

Fire resistance -

Mortise standard Please see page 64



# ABLOY® LC301F



Automatically deadlocking lock for fire resisting narrow profile emergency exit doors.

The lock can be opened either with a key (outside and inside) or by using an emergency thumbturn.

There is no sliding snib. Automatic deadlocking when the door is closed.

LC301FX is the microswitch version of the lock. The switch changes it's status when the latchbolt protrudes 9 mm or more.

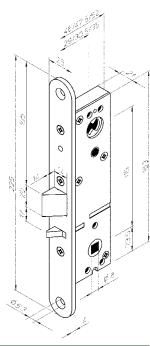
Striker plate 4613, 4614, LP702, LP703

Finish Fe/ZL

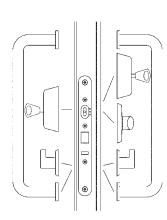
Cylinder ABLOY® C, N, T, U, SCAND

Fire resistance EI,15-EI,60 and EI,15-EI,60

Mortise standard Please see page 64



### ABLOY® LC302



Automatically deadlocking lock for narrow profile doors. Function is determined by sliding snib on forend:

UP position = automatic deadlocking. Opened by a key from either side, or by a thumbturn from inside.

MIDDLE position = lock is latched and operates also with handles.

DOWN position = latchbolt is retained inside the lock case. Sliding snib is released only when turning the key (or thumbturn).

LC302X is the microswitch version of the lock. The switch changes it's status when the latchbolt protrudes 9 mm or more.

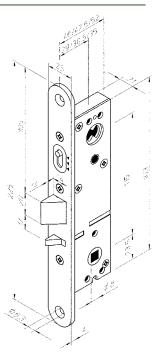
Striker plate 4613, 4614, LP702, LP703

Finish Fe/ZL

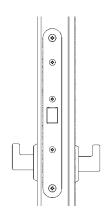
Cylinder ABLOY® C, N, T, U, SCAND

Fire resistance

Mortise standard Please see page 64



### ABLOY® LC303



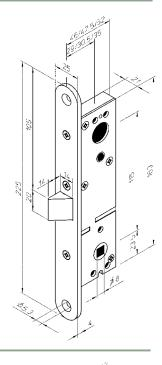
Mortise latch for narrow profile doors with lever handle function only.

Striker plate 4613, 4614, LP702, LP703

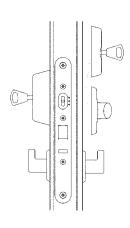
Finish Fe/ZL

Fire resistance El<sub>1</sub>15-El<sub>2</sub>60 and El<sub>2</sub>15-El<sub>2</sub>60

Mortise standard Please see page 64



# ABLOY® LC305



Automatically deadlocking lock for narrow profile doors. Primarily for doors which must always be latched (e.g. fire doors) and where deadlocking is needed.

Function is determined by a sliding snib on forend:

UP position = automatic deadlocking. Operates by a key (or a thumbturn) from either side.

MIDDLE position = lock is latched and operates also with handles.

DOWN position = not in use.

Sliding snib is released only when turning the key

(or thumbturn).

LC305X is the microswitch version of the lock. The switch changes it's status when the latchbolt protrudes 9 mm or more.

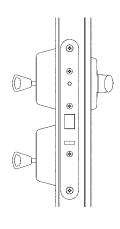
Striker plate 4613, 4614, LP702, LP703

Finish Fe/ZL

Cylinder ABLOY® C, N, T, U, SCAND Fire resistance  $EI_115-EI_160$  and  $EI_215-EI_260$ 

Mortise standard Please see page 64





Double cylinder lock case with an automatic deadlocking for narrow profile doors. Automatic deadlocking when the door is closed. The lock is opened with a key or a thumbturn.

The cylinder and thumbturn which is used more is recommended to be installed higher up.

The lock can be fitted with a thumbturn and/or a one sided or a double sided cylinder. The lower cylinder is installed upside down due to the construction of the lock.

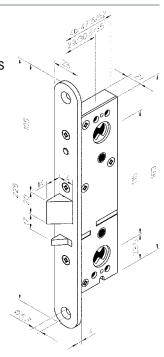
LC130X is the microswitch version of the lock. The switch changes it's status when the latchbolt protrudes 9 mm or more.

Striker plate 4613, 4614, LP702, LP703

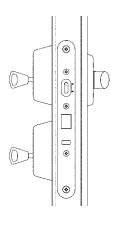
Finish Fe/ZL

Cylinder ABLOY® C, N, T, U, SCAND Fire resistance EI,15-EI,60 and EI,15-EI,60

Mortise standard Please see page 64



### ABLOY® LC131



Double cylinder lock case with an automatic deadlocking for narrow profile doors equipped with a door closer. Function is determined by sliding button on forend:

UP/MIDDLE position = automatic deadlocking. Operates by a key or a thumbturn.

DOWN positon = latchbolt is retained inside the lock case.

Sliding snib is released only when turning the key (or thumbturn).

The cylinder and thumbturn which is used more is recommended to be installed higher up. The lock can be fitted with a thumbturn and/or a one sided and a double sided cylinder. The lower cylinder is installed upside down due to the construction of the lock.

LC131X is the microswitch version of the lock. The switch changes it's status when the latchbolt protrudes 9 mm or more.

Striker plate 4613, 4614, LP702, LP703

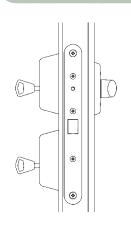
Finish Fe/ZL

Cylinder ABLOY® C, N, T, U, SCAND

Fire resistance

Mortise standard Please see page 64





Double cylinder lock case, which is latching always when closing the door. The lock is opened with a key or a thumbturn. The lock can be used with electromechanical striker plate. The cylinder and thumbturn which is used more is recommended to be installed higher up. The locks can be equipped with a thumbturn and/or a one sided or a double sided cylinder. The lower cylinder is installed upside down due to the construction of the lock.

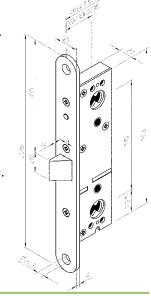
LC132X is the microswitch version of the lock. The switch changes it's status when the latchbolt protrudes 9 mm or more.

Striker plate 4613, 4614, LP702, LP703

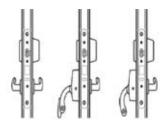
Finish Fe/ZL

Cylinder ABLOY® C, N, T, U, SCAND Fire resistance El<sub>1</sub>15-El<sub>1</sub>60 and El<sub>2</sub>15-El<sub>2</sub>60

Mortise standard Please see page 64



### ABLOY® LE310



Exit lock case with automatic deadlocking latchbolt for profile doors with one blade. The door is opened from outside with a lever handle. The lock case fulfils the requirements of the European standard for exit products SFS-EN179 and SFS-EN1125 and the requirements

of the lock case standard SFS-EN12209. The lock is always opened from the inside by a lever handle, push pad or panic bar. The latchbolt protrudes 14 mm.

Deadlocking is controlled by a snib in the front plate. Using of the snib is normally blocked. The snib is released by turning the key.

Snib position:

UP = Deadlocked, the lock can be opened from outside by key only and from inside by a lever handle, push pad or panic bar. DOWN = Day latching, the lock can be opened from outside by lever handle also.

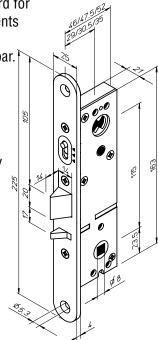
LE310X is the microswitch version of the lock. The switch changes the status when latchbolt is deadlocked.

Striker plate LP702, LP703

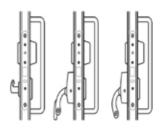
Finish Fe/ZL

Cylinder ABLOY® C, N, T, U,

Fire resistance EI<sub>1</sub>15-EI<sub>1</sub>60 and EI<sub>2</sub>15-EI<sub>2</sub>60 Mortise standard Mortise for profile door lock cases



### ABLOY® LE314



Exit lock case with automatic deadlocking latchbolt for profile doors with one blade. The door is opened from outside with a door pull.

The lock case fulfils the requirements of the European standard for exit products SFS-EN179 and SFS-EN1125 and the requirements of the lock case standard SFS-EN12209. The lock is always opened from the inside by a lever handle, push pad or panic bar. The lock is deadlocked always when the door is closed. The latchbolt protrudes 14 mm.

LE314X is the microswitch version of the lock. The switch changes the status when latchbolt is deadlocked.

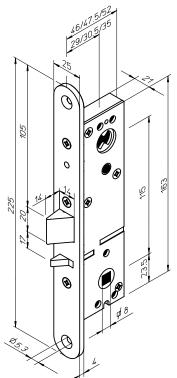
Striker plate LP702, LP703

Finish Fe/ZL

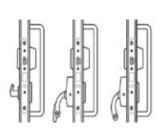
Cylinder ABLOY® C, N, T, U,

Fire resistance EI,15-EI,60 and EI,15-EI,60

Mortise standard Mortise for profile door lock cases



### ABLOY® LE315



Exit lock case with automatic deadlocking latchbolt for profile doors with one blade. The door is opened from outside with a door pull.

The lock case fulfils the requirements of the European standard for exit products SFS-EN179 and SFS-EN1125 and the requirements of the lock case standard SFS-EN12209. The lock is always opened from the inside by a lever handle, push pad or panic bar. The latchbolt protrudes 14 mm.

Deadlocking is controlled by a snib in the front plate. Using of the snib is normally blocked. The snib is released by turning the key.

Snib position:

UP = Deadlocked

The lock can be opened from outside by key only and from inside by a lever handle, push pad or panic bar. DOWN = Latchbolt is retained inside the lock case.

LE315X is the microswitch version of the lock. The switch changes the status when latchbolt is deadlocked.

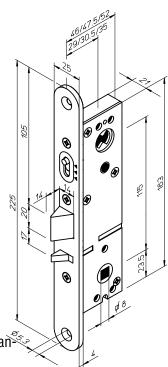
Striker plate LP702, LP703

Finish Fe/ZL

Cylinder ABLOY® C, N, T, U,

Fire resistance -

Mortise standard Mortise for profile door lock cases



# **ABLOY® 2050 installation box**

Surface mounted ABLOY® 2050 installation box is specially designed to be used on glass doors or other door constructions where normal mortice installation is not possible.

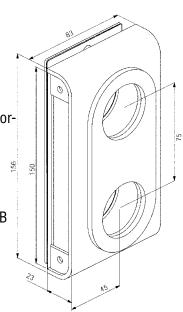
All ABLOY® interior door locks (e.g. ABLOY® 2011, ABLOY® 2014 or ABLOY® 4260) made to fit in a mortice prepared according to standard SFS 5210 can be installed in this box. The delivery includes an installation box in two parts, insulating films to protect the glass, backing plate and installation parts.

Striker plate for wooden door frame 0045, 0055, 0068, 0068B

Striker plate for double door or glass screen 0050

Finish Fe/JME, Fe/JHA and Fe/CR

Drilling scheme please see page 65



# ABLOY® 2051 installation box

Surface mounted ABLOY® 2051 installation box is specially designed to be used on glass doors, gates or other door constructions where normal mortice installation is not possible. All ABLOY®-lock cases (e.g. ABLOY® 4190 series, excl. 4291) made to fit in a mortice prepared according to standard SFS 5209 can be installed in this box. The delivery includes an installation box in two parts, insulating films to protect the glass, backing plate and installation parts.

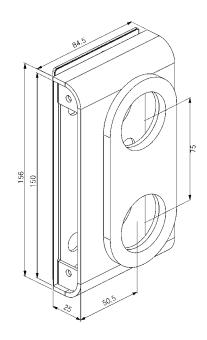
Striker plate for wooden door frame 4690, 4691, LP711, LP714, LP721, LP731

Striker plate for double door or glass screen 0051 Striker plate for double door or glass screen with

Striker plate for double door or glass screen with ABLOY® 4960, 0052

Finish Fe/JME, Fe/JHA and Fe/CR

Drilling scheme please see page 65

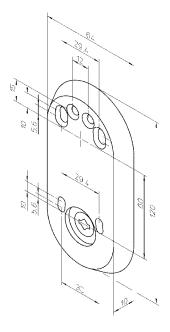


### Transfer device ABLOY® 518

The surface mounted ABLOY® 518 transfer device can be used to combine two different key or cylinder systems and it can easily be installed also on existing locks of different types.

The device can be used to combine ABLOY® C, N, T, U with ABLOY® C, N, T, U ABLOY® N, T, U with SCAND cylinders or SCAND with SCAND

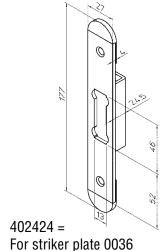
NB. Fittings to be ordered separately

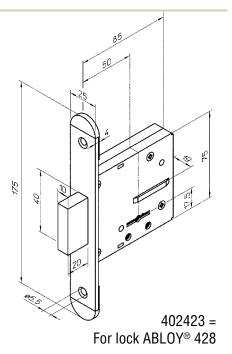


# Rounding pieces

When the mortise is made by a drill, router or milling machine the tooling traces can be covered by rounding pieces.

Finish = ABS/CR



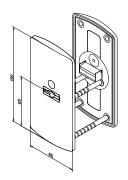


### **Escutcheons**

963 (lock SL928, 428, 451S) Finish Ms/CR, Ms/HCR, Ms/ KILA

KILA

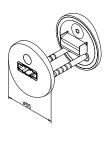
964 (lock SL928 , 428) Finish Ms/CR, Ms/HCR, Ms/KILA



962 (lock SL905) Finish Ms/CR, Ms/HCR, Ms/KILA



961 (lock SL905) Finish Ms/CR, Ms/HCR, Ms/KILA



# Cover plates


Ms/HA

023


Finish

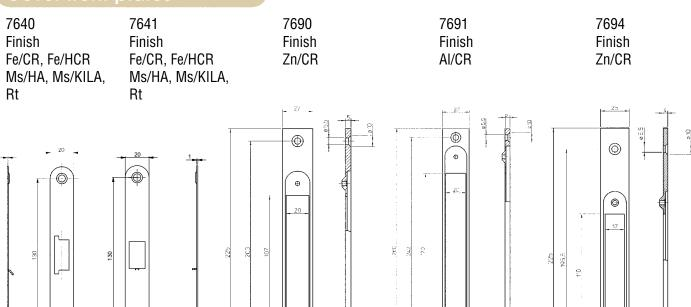
Ms/CR

024 Finish Ms/CR Ms/HA

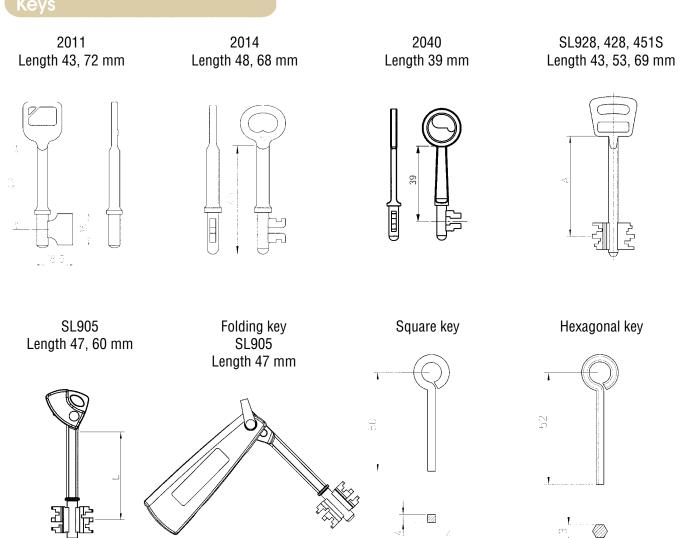


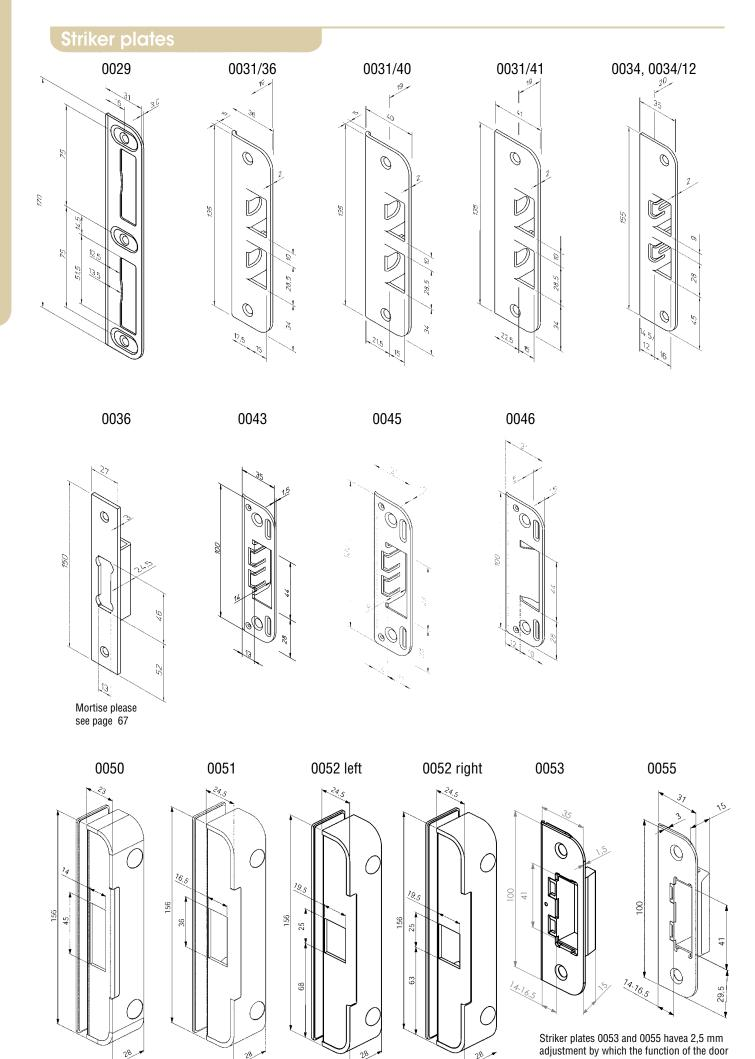
025 Finish Ms/CR Ms/HA





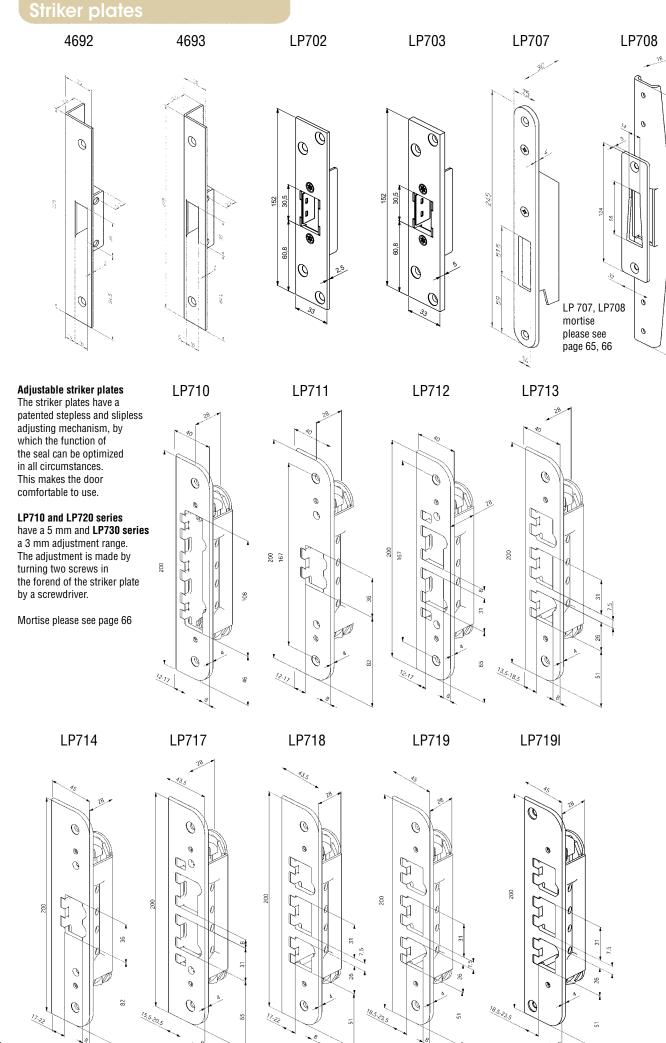






can be optimized.

# Striker plates 0068B The striker plate is equipped with a box covering the mortise. Mortise please see page 67 15.2 47.5

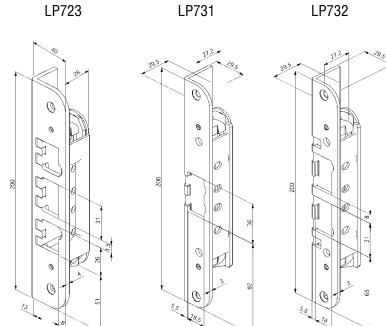


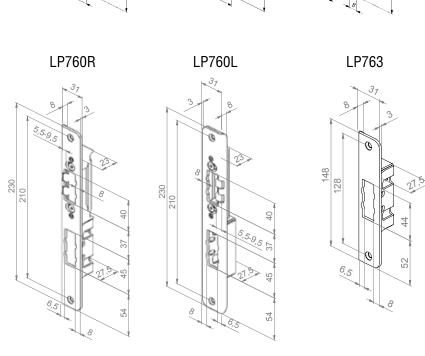
# Striker plates LP721 LP722

Ø

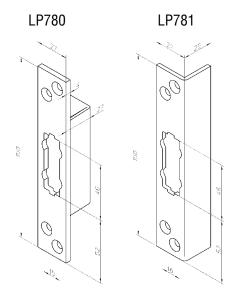
0

0






0



LP780 and LP781 mortise please see page 67

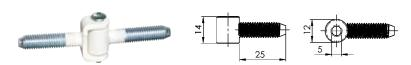
# **Drill-in hinges for windows**



### M8x35/12

Material: steel.

Finishes: white, galvanized.



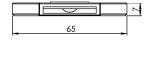
### M8x25/12 HOP for aluminium casement

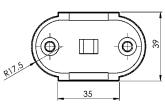
Material: steel.

Finishes: white, galvanized.

# Hinges for interior doors





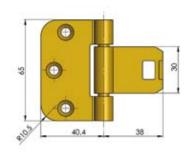


### 6540 door part

Material: steel/plastic.

Finishes: white, brass coloured, silver coloured.







### 6540KS frame part

Material: steel

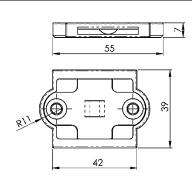
Finishes: white, brass coloured, silver coloured, chromed, bright

brass.

6540KS is vertically adjustable +/- 2 mm.

Symmetrical hinge for non-rebated interior doors.






### 5538 door part

Material: steel/plastic

Finishes: white, brass coloured, silver coloured.



### FT-65KS

Material: steel

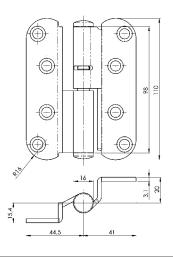
Finishes: white, brass coloured, silver coloured, chromed, bright brass.

FT-65KS is vertically adjustable +/- 3 mm.

Symmetrical hinge for rebated interior doors.

Door part M6/12x22, galvanized steel.





### NTR 110x30T

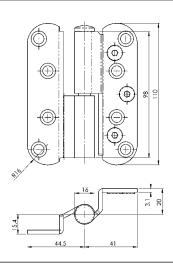
Material: steel

Finishes: galvanized, chrome plated.

NTR 110x30T is vertically adjustable +3 mm (adjusting piece S=1 mm).

Journal supported lift-off hinge for rebated fire doors and inner doors of public premises





### NTR 110x30TKSS

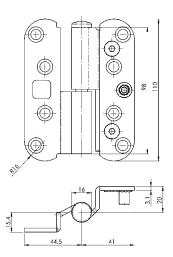
Material: steel

Finishes: galvanized, chrome plated.

NTR 110x30TKSS is vertically adjustable +4/-1,5 mm and laterally adjustable + 3 mm.

Journal supported lift-off hinge for rebated fire doors and inner doors of public premises





### NTR 110x30TMRKSS

Material: steel

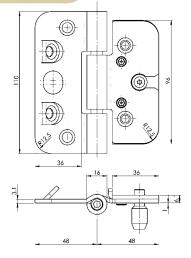
Finishes: galvanized, chrome plated.

NTR 110x30T is vertically adjustable +4/-1,5 mm, laterally adjustable +3 mm and burglary proof.

Journal supported lift-off hinge for rebated fire doors and inner doors of public premises

# Hinges for exterior doors





### 110x36KSS

Material: steel

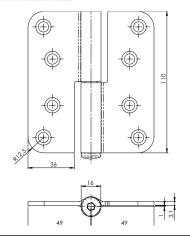
Finishes: white, galvanized, brass coloured, galvanized/lacquered, galvanized/yellow lacquered.

110x36KSS is vertically adjustable +/- 3 mm, laterally adjustable + 3 mm and burglary proof.

Symmetrical hinge for non-rebated exterior doors.

# Hinges for exterior doors





### N3248-110TKS

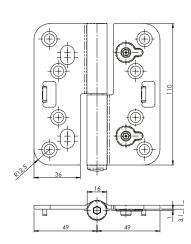
Material: steel.

Finishes: white, galvanized, brass coloured, galvanized/lacquered, galvanized/yellow lacquered.

N3248-110TKS is vertically adjustable +/-1/+4 mm.

Journal supported lift-off hinge for non-rebated exterior doors.





### N3248-110TMKSS

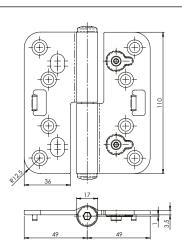
Material: steel.

Finishes: white, galvanized, brass coloured, silver coloured, galvanized/lacquered, galvanized/yellow lacquered.

N3248-110TMKSS is vertically adjustable -1/+4 mm, laterally adjustable +3 mm and burglary proof.

Journal supported lift-off hinge for non-rebated exterior doors.





### N3548-110TMKSS

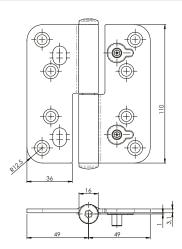
Material: steel.

Finishes: white, galvanized, brass coloured, silver coloured, galvanized/lacquered, galvanized/yellow lacquered.

N3548-110TMKSS is vertically adjustable -1/+4 mm, laterally adjustable +3 mm and burglary proof.

Journal supported lift-off hinge for non-rebated exterior doors.





### N3248-110TMRKSS

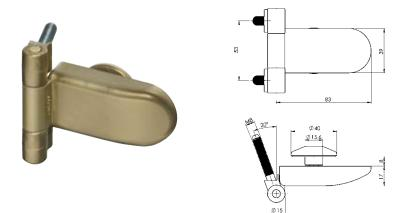
Material: steel.

Finishes: white, galvanized, brass coloured, silver coloured, galvanized/lacquered, galvanized/yellow lacquered.

N3248-110TMRKSS is vertically adjustable -1/+4 mm, laterally adjustable +3 mm and burglary proof.

Journal supported lift-off hinge for non-rebated exterior doors.

# Hinges for glass doors



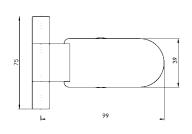
### FL-75PSSD

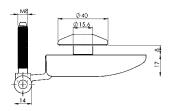
Material: aluminium.

Finishes: brass coloured, silver coloured, chrome plated.

FL-75PSSD is laterally adjustable +/- 3 mm.







### FL-75PSSGD

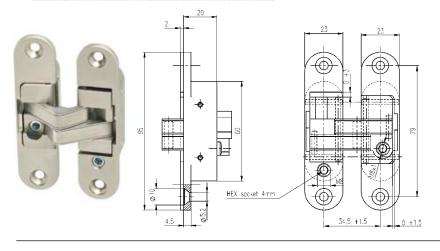
Material: aluminium.

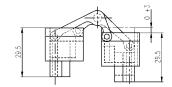
Finishes: brass coloured, silver coloured, chrome plated

FL-75PSSGD is laterally adjustable +/- 3 mm.

Free opening of M9 door is 800 mm (FOP hinge)

# **Concealed hinges**





### CH-40KSS

Material: zinc.

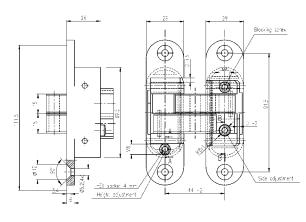
Finishes: satin nickel, nickel, brass.

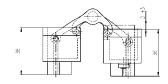
Concealed hinge for non-rebated

interior door.

Maximum door weight 40 kg.







### CH-80KSS

Material: zinc.

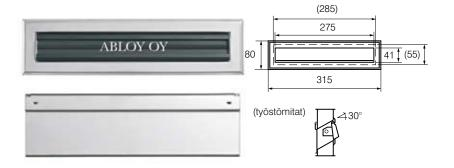
Finishes: satin nickel, nickel, brass

Concealed hinge for non-rebated

interior door.

Maximum door weight 80 kg.

# Letter plates

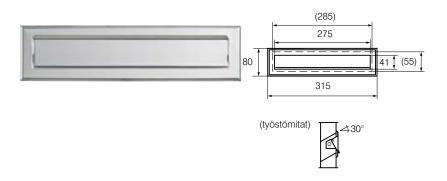


### Letter plate DF60+63

Material: stainless steel.

Surface finish: polished.

For use with apartment front doors, as well as on front doors of houses. Includes a name plate, and can also be installed vertically.

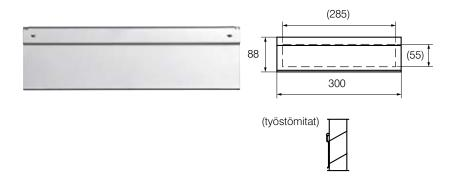


### Letter plate DF61

Material: stainless steel.

Surface finish: polished.

For use with apartment front doors, as well as on front doors of houses. Can also be installed vertically.

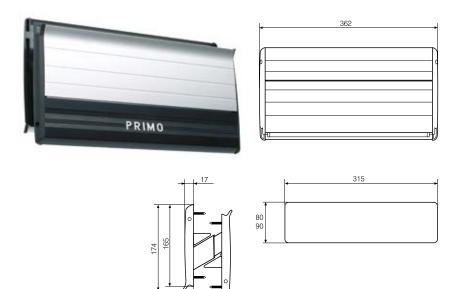


### Flap DF63

Material: stainless steel.

Surface finish: polished.

Used in combination with letter plates DF60 and DF61.



### Letter plate PRIMO 31

Material: aluminium/plastic.

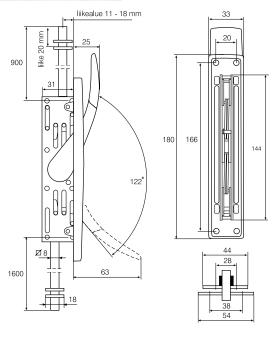
Finishes: silver-anodized Al/AHO, brass-anodized Al/ME.

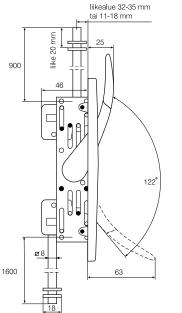
Letter plate PRIMO 31 is tested in Finland for El15 and El30 –fire doors and dB25, dB30 and dB35 –decibel doors.

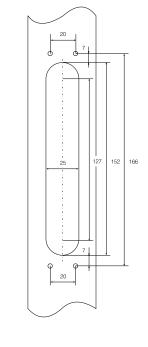
Can be used as a replacement for ABLOY® DF60+63 or 464 -letter plates.

### **Quick bolt**









### Quick bolt DF3000, DF3001, DF3100 Stainless, DF3101 Stainless

Material: visible parts brass/other parts steel or stainless steel.

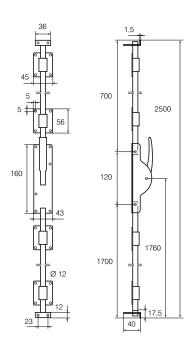
Surface finishes: chrome, satin chrome, polished/lacquered.

Quick bolt DF3000 is used for securing the closed half of metal profile and wooden doors without a middle casing. In closed position the bolt opens only by pulling the handle down. A clear sticker instructs the proper use. The bolt has a new quick attachment of locking bars which makes the installation easier. In the basic versions DF3000 ja DF3100 St the position of the locking bars can adjusted 7 mm, 11-18 mm from the surface of the door. The fitting depth of the bolt is only 31 mm.

For certain door profiles special versions DF3001 and DF3101 St are suitable where the fitting depth of the locking bars is 32–35 mm from the door surface. The fitting depth of the bolt is then 46 mm.

The satin-chromed DF3100 and DF3101 bolts made from stainless steel are particularly suitable for humid areas such as on boats or in dairies. All the locking parts of the bolt are made from stainless steel and have satin chromed surface finish.





### **Quick bolt DF900**

Material: brass.

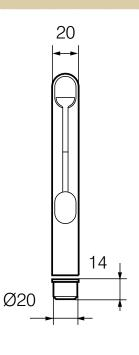
Surface finishes: polished, chrome.

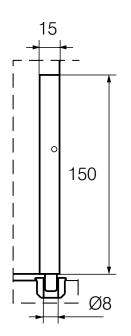
Surface fitted model with two way function. Used for securing wooden and metal profile double doors.

Wood screws, 2 pcs striker plates, 4 pcs guides included in D.I.Y. packs

### Flush bolt







### Flush bolt DF849

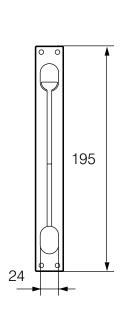
Material: zinc.

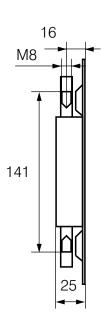
Surface finishes: chromium plated, brass-plated. Flush fitting model.

For use with wooden double doors to secure the closed half of the door, 2 pcs/door.

Adjustable striker plate is plastic.







### Flush bolt DF330

Material: steel.

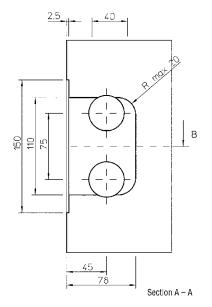
Surface finish: galvanized.

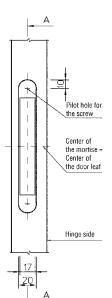
Flush fitting model with two-way function; rods are fitted to the bolt with M8 threading (rods not included in delivery).

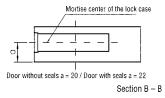
Used for bolting metal profile double doors, 1 pc/door.

### Locks for interior doors

SFS 5210 SS 81 73 82 2011, 2014, 2016, 2020, 2040, 4238, 4249, 4260, 4570, 9456

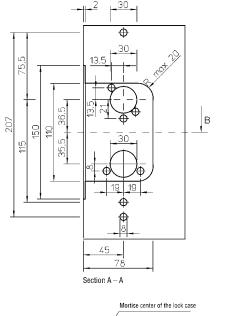


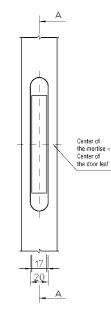


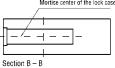


When 7640 cover plate is used with locks 2025 it is recommended to make the mortise for the forend 3 mm deep.

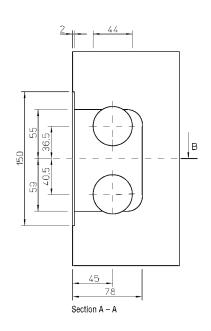
### 2011, 2014, 2040 with DIN fittings

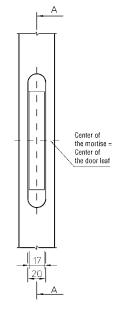


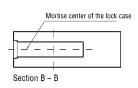




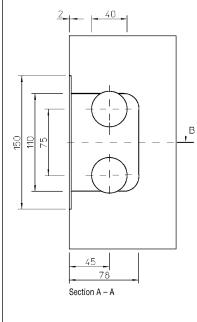
# 2018 with ABLOY® 001PZ fittings

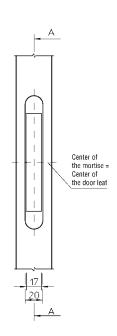


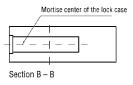




### 2018 with normal standard fittings

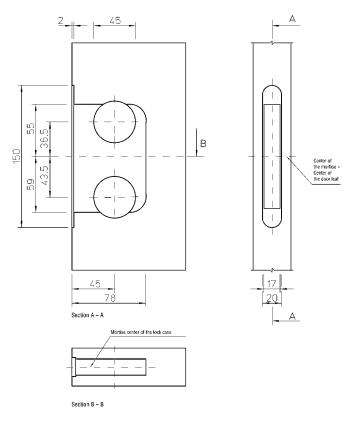




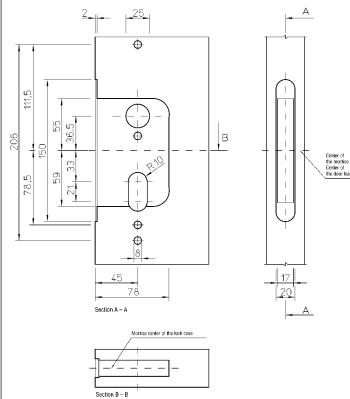


# Locks for interior doors

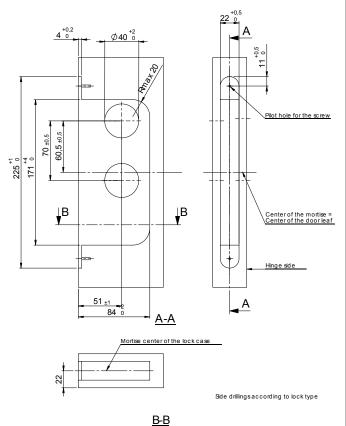
# 2018 with ABLOY® 004PZ fittings



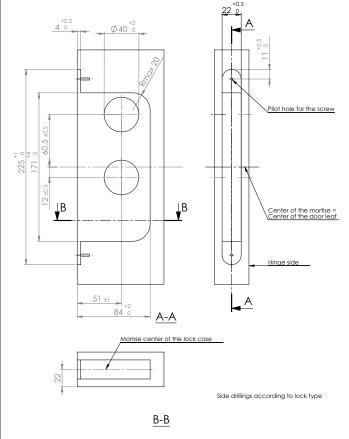
# 2018 with ABLOY® 010PZ fittings



# LC291

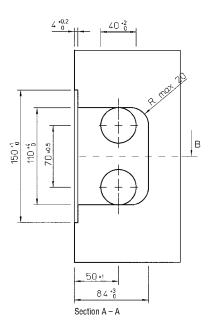


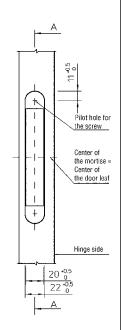
# LC291 asymmetrical mortise

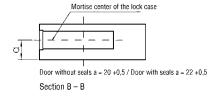


# Locks for interior doors

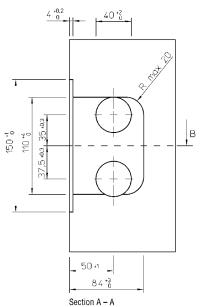
### 4291

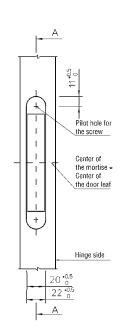


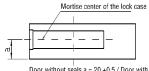




# 4291 asymmetrical mortise



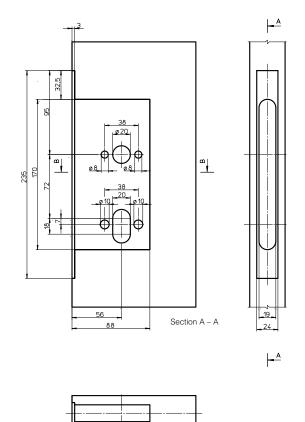




The mortise must be asymmetrical if a separate additional lever handle spring is used.

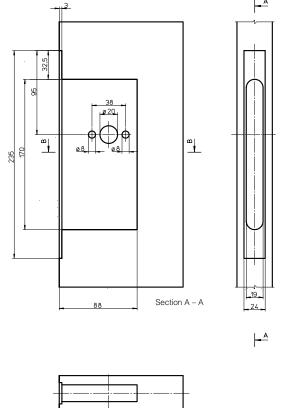
Door without seals a = 20 +0,5 / Door with seals a = 22 +0,5 Section B - B

### 4202



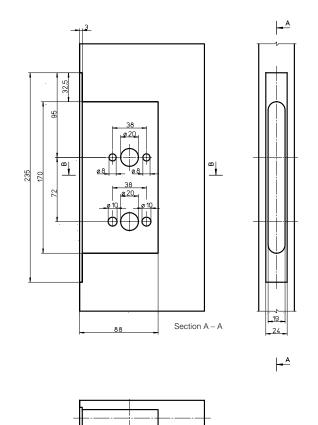
Section B - B

### 4203

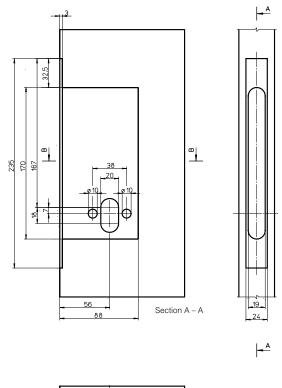




4207

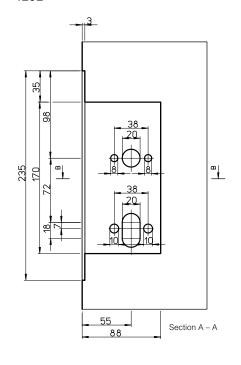


4208



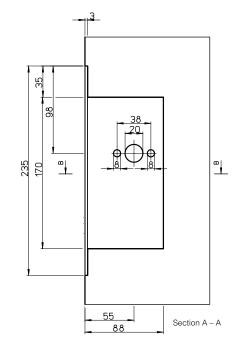
Section B – B

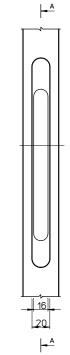
4292



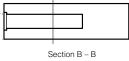
Section B - B

4293

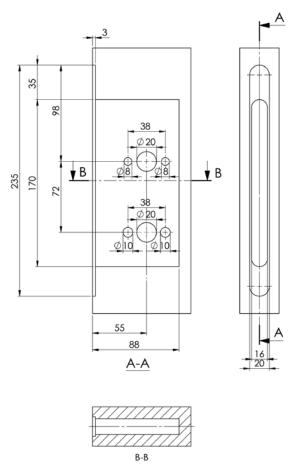


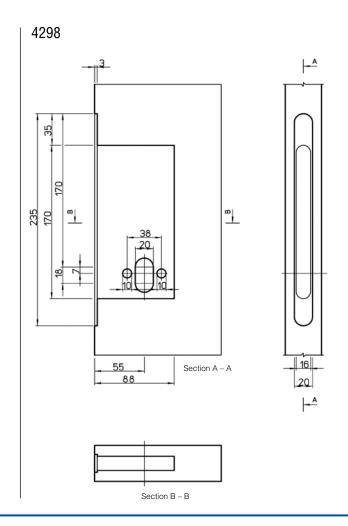






4297





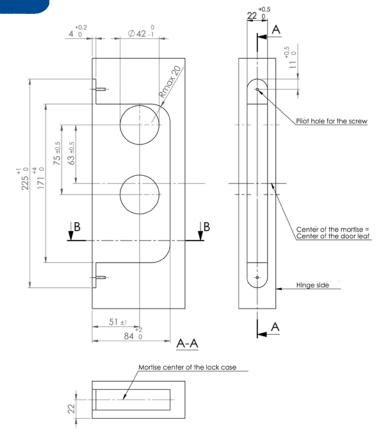
# OneFit-mortise

LC190, LC193, LC194, LC195, LC197

LC290, LC960

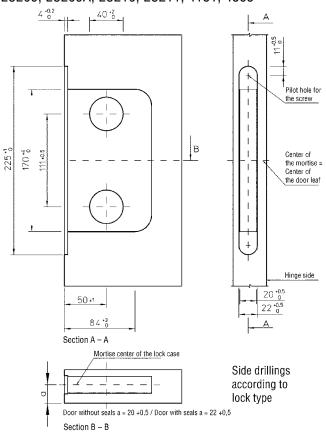
LC102

LE180, LE181; LE183, LE184; LE185, LE186

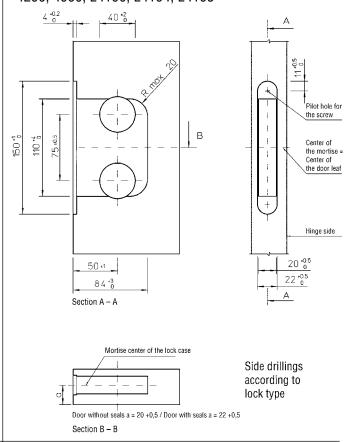


B-B

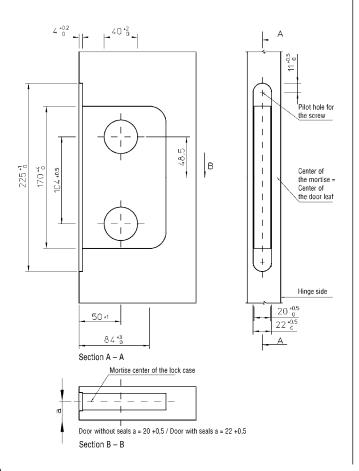
SFS 5208, SS 81 73 83 LC200, LC202, LC203, LC204, LC205, LC206, LC208, LC209, LC209A, LC210, LC211, 4181, 4865



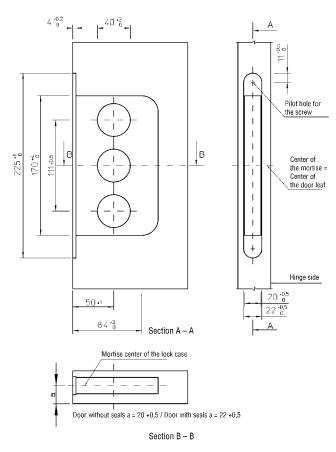
SFS 5209 LC100, 4190, 4190T, 4194, 4195, 4195T, 4197, 4290, 4960, E4190, E4194, E4195



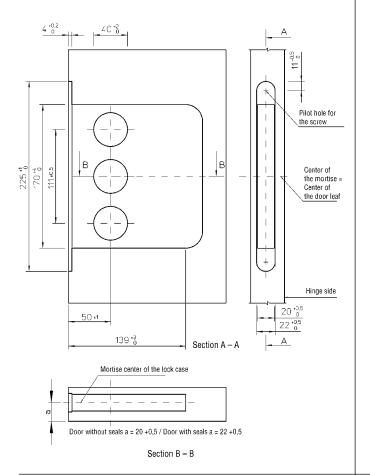
### ABLOY® LC200 with wc fittings



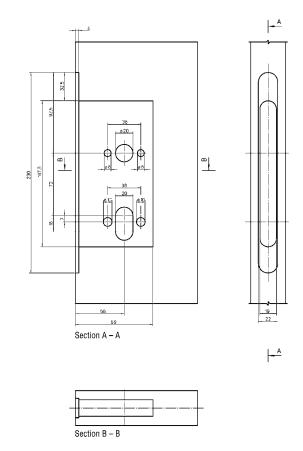
### 451S



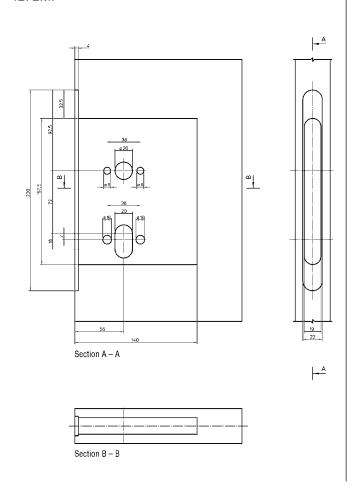
### 451SMP



### 4272

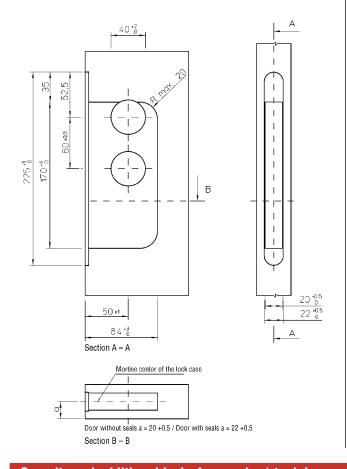


### 4272MP

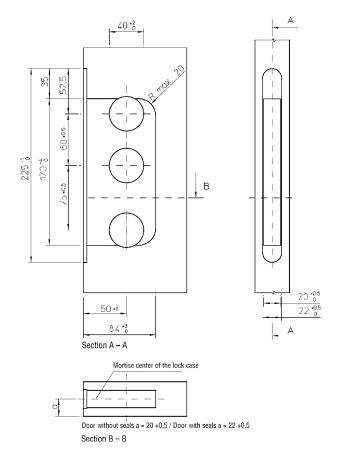


# Double cylinder lock cases for wooden / steel doors

# LC120, LC122, LC125, LC127

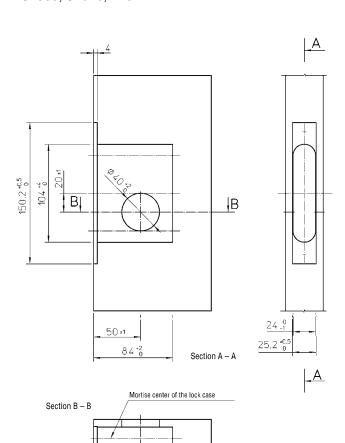


### LC121, LC121T, LC123

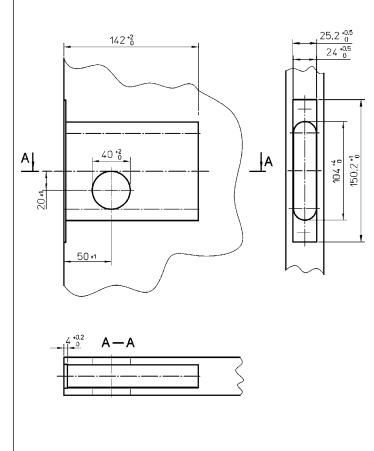


### Security and additional locks for wooden/steel doors



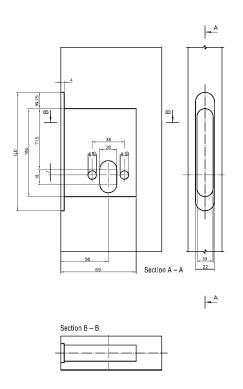


### SL905MP, SL928MP

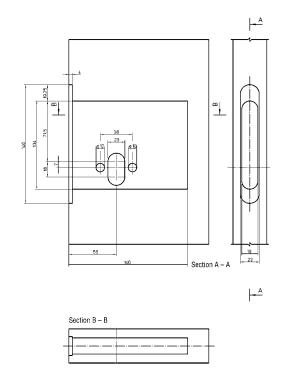


### Security and additional locks for wooden/steel doors

4232



4232MP

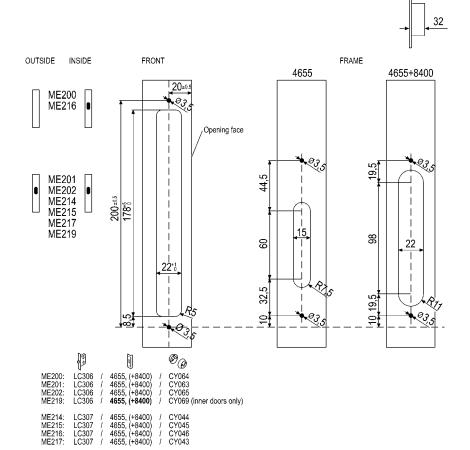


LC306, LC306H, LC307, LC307H

OUTSIDE INSIDE 24+2 50,6 1 38,5 % 129 136

LC306, -6H, -7, -7H / 30,5 C=26,5 LC306, -6H, -7, -7H / 35 C=31

Tolerances +0,5/-0



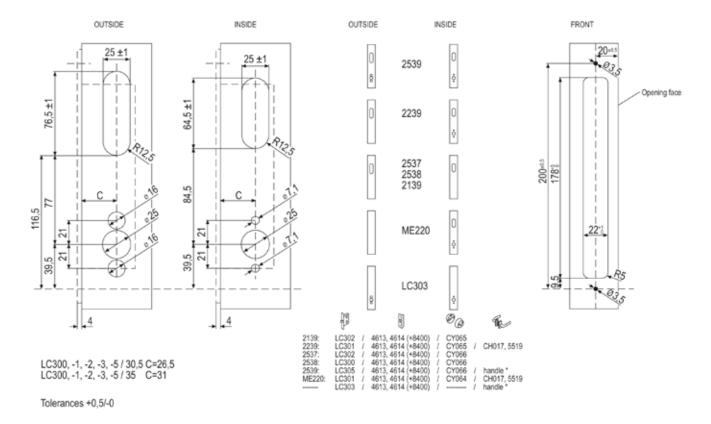
Please check drilling scheme dimensions with actual dimensions on lock.

2,5

### Lock cases for narrow profile doors

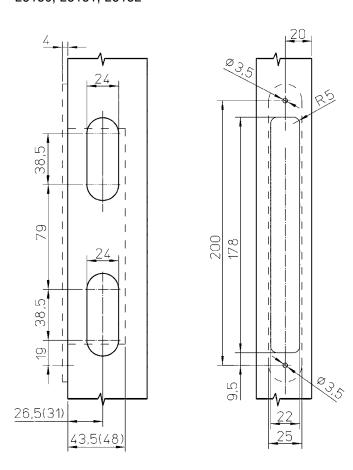
LC300, LC301, LC301F, LC302, LC303, LC305

Please check drilling scheme dimensions with actual dimensions on lock.

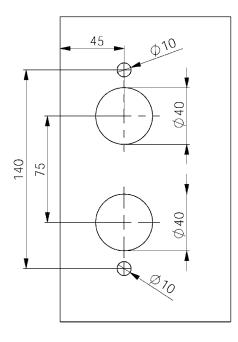


### Double cylinder lock cases for narrow profile doors

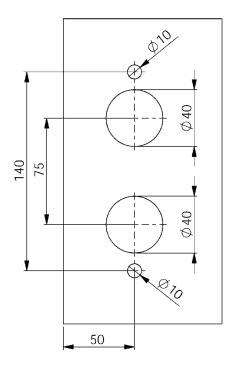
### LC130, LC131, LC132



2050

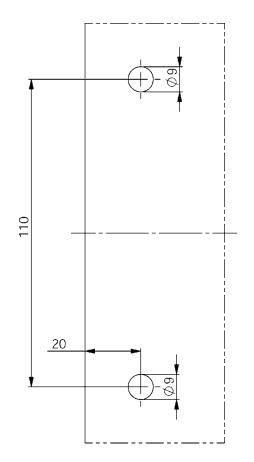


2051

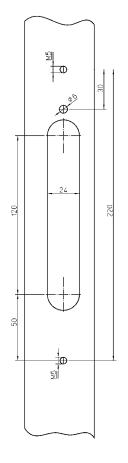


# Striker plates

0050, 0051, 0052



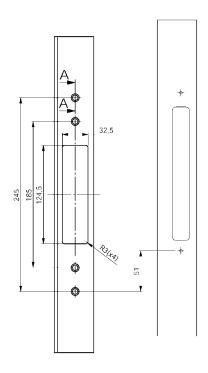
LP707



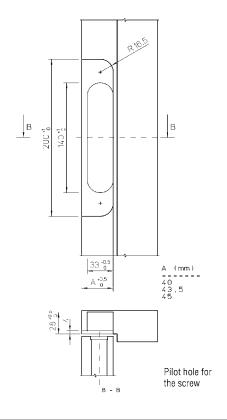
### Striker plates

LP708

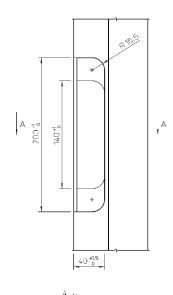


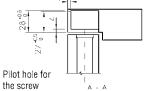


LP710, LP711, LP712, LP713, LP714, LP717, LP718, LP719, LP719I

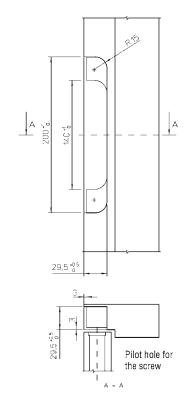


LP721, LP722, LP723

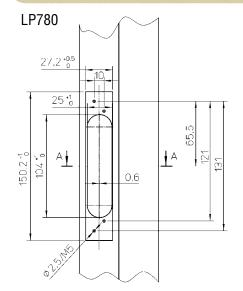


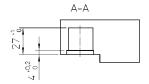


LP731, LP732

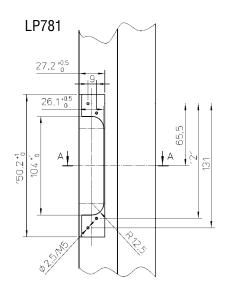


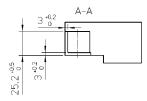
### Striker plates





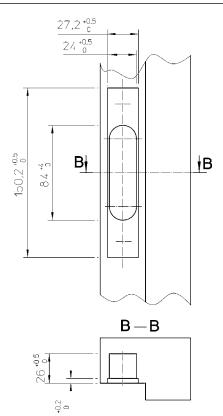
The striker plate will be placed symmetrically in relation to the forend of the lock case in vertical and horizontal directions.



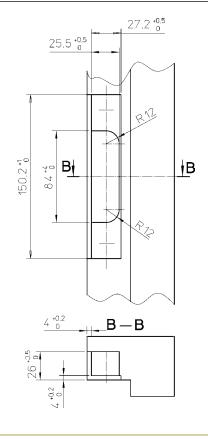


The striker plate will be placed symmetrically in relation to the forend of the lock case in vertical and horizontal directions.

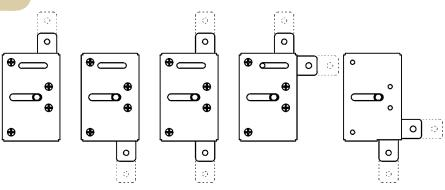
0036



0065



Multipoint locking applications



The mortise measures are normative.





www.abloy.com

**Abloy Oy Björkboda factory** 25860 BJÖRKBODA, Finland

Tel. + 358 20 599 4402 + 358 20 599 4436

Fax + 358 20 599 4249 + 358 20 599 4117



